

# Quality, Design and Innovation



## Liebherr refrigerators

Exacting standards are demanded of refrigerators in the beverage industry. From highest-quality material selection to refrigeration component design through to design development, long-term use of the appliances is always given top priority at Liebherr. This also applies to the benefits for our customers: Liebherr models are therefore not only easy to load but also easy to clean, convenient to use, space-saving

as well as energy-efficient and economical in continuous operation. And - they enable optimum product presentation. Attractive branding options enable you to effectively present your brand on Liebherr appliances and stimulate impulse buying. Liebherr offers a wide range of suitable models for the beverage industry for almost any application with many innovative ideas in premium quality and top design.

## Contents

Increase awareness of your brand	06
Glass door refrigerators	08
Solid door refrigerators	18
Countertop refrigerators for sales promotion purposes and table-height refrigerators	26
Chest coolers with static cooling	34
Accessories	38

## Good reasons to choose Liebherr













#### Highest performance

Liebherr beverage refrigerators provide perfect refrigerating capacity even in extreme climate conditions. Energy efficiency plays an important role here: the targeted use of ultra-modern refrigeration components, highly efficient and environmentally-friendly refrigerants and precision control systems ensures that the appliances always operate efficiently and economically – performance for professionals with many fresh ideas.

#### Operating costs

Liebherr beverage refrigerators operate extremely efficiently: highly efficient compressors, a precision electronic control system as well as highly effective insulation in conjunction with the highly efficient CFC free refrigerant R 600a ensure low power consumption and low operating costs. The high quality of the virtually maintenance-free and service-friendly appliances guarantees long life and reliable operation.

#### Sturdy design

Liebherr appliances are specially constructed for intensive professional use and feature a very robust design - with highest-quality materials and careful production of all components right down to the smallest detail. The high quality of the appliances is ensured by elaborate tests. All electronic and refrigeration components are well-balanced to ensure maximum functionality and efficiency - including an attractive design.

#### Sales promotion

In the beverage industry, effective product presentation is crucial for good sales revenue. That is why Liebherr appliances are designed to ensure an attractive product presentation which stimulates buying. Large glass doors and efficient, effectively located interior lighting enable good visibility in the refrigerator. Adjustable wire shelves allow attractive beverage display. Company or brand logos can be incorporated to really make the appliances stand out.

### Design and appearance

Highly efficient technology at its best:
during the design process, Liebherr
attaches great importance to the elegant
and high-quality appearance of its
appliances. For example the countertop
refrigerators - their outstanding sturdiness
is perfectly accentuated by their design.
High-quality, specially processed
materials and perfectly designed
structures are the hallmark of the unique
Liebherr style. Thanks to their consistent
design, Liebherr appliances can be
combined perfectly and are always
attractive as well.

#### Easy servicing

Liebherr refrigerators are designed for easy servicing: the generously radiused corners in the moulded inner liners as well as easily removable wire shelves make hygienic cleaning easy and much less time-consuming. In addition, Liebherr appliances are virtually maintenance-free and very easy to use thanks to their sophisticated concept. All components requiring regular servicing are designed for easy access.

## Increase awareness of your brand



With an individually designed brand look or with special features, Liebherr appliances meet nearly every requirement. The wide selection of models and a versatile accessory range make it easy to find the perfect solution for every application.

### Branding methods

#### Vinyls

Depending on the quantity and motif, the branding design is applied on a suitable vinyl sticker, usually PC foil, in a screen printing or digital printing process. The vinyl stickers are then applied to the appliance, usually by Liebherr in the factory.

#### Dye-sublimation

The process is carried out in two steps.

First, the sublimation paper is produced in a digital inkjet process. Then the design is transferred to a blank, shaped base material - a flat and specially coated sheet of metal.

#### Glass door branding

Vinyls with individually designed motifs can be applied to the glass door. They are also available as "non-permanent" stickers which can completely be removed without difficulty at any time.



Lenticular method

## LED logo

A brand logo or motif can be engraved and illuminated with LEDs between the two panes of the glass door. The effect is impressive - the motif is showed off brilliantly.



#### 3D brand

and brands give an appliance exceptional appeal and open up completely new possibilities for using images creatively.

A special method enables the production of high-quality vinyls using 3D printing (lenticular method). In addition, we work with different printing levels and layers on the glazing which produce a 3D effect when combined with the right lighting from behind. This way every appliance stands out individually and stimulates impulse buying.



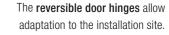
#### Customised colour design

Customised colour design enables eye-catching presentation of your brand and extremely attractive product display. Different materials and effects can be used to individually design the side walls, the door frames, the handle, the base compartment, the display frame and the inner liner according to customer specifications.

## The advantages at a glance



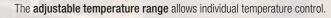
LED illuminated display is sure to attract attention to the contents. The display panel can be customised.





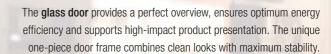
All appliances come with a lock as standard.

The automatic fan cut-out switch minimises the loss of air when the door is open.





Design and functionality ingeniously combined: the elegant SwingLine design featuring side contour edges is a stylish up-market alternative for presenting your products.





Forced-air cooling system ensures that drinks are chilled rapidly to serving temperature and that the temperature remains uniform throughout the interior.

The LED interior light with a separate switch is energy-efficient and is designed to provide excellent product presentation without being unpleasantly bright.



The powder-coated steel housing features a seamless design and is extremely sturdy, impact-resistant and easy-to-clean as a result. The full height side walls can be individually designed according to customer specifications and used for branding purposes.



The ergonomic slimline door handle is stylish but tough.

The plastic-coated wire shelves are adjustable and allow variable use of the interior for different bottle sizes and packages. The close-mesh shelves have an extremely high loading capacity and ensure secure positioning of the products.



The **moulded plastic inner liner** is odourless, very sturdy, durable and ensures perfect hygiene thanks to the generously radiused, easy-to-clean corners.



The **high-performance insulation** lowers energy consumption.




ROHS and WEEE conformity by using environmentally-friendly materials combined with optimal recyclability.

The natural and CFC free refrigerant R 600a is environmentally-friendly and, in conjunction with highly efficient compressors, very energy-efficient.

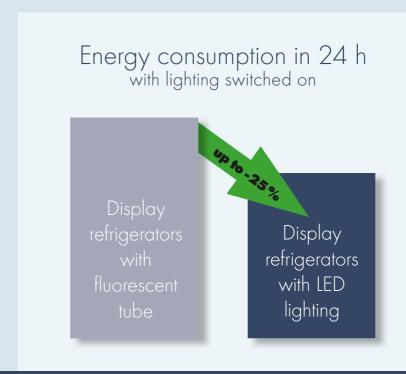


Liebherr glass door refrigerators provide ideal conditions for presenting beverages effectively and for stimulating fast impulse buying: energy-efficient interior lighting and attractive glass doors attract attention to products in a visually fresh manner. The glass door appliances also impress with their professional performance that is typical of all Liebherr models with fan-assisted cooling: products are quickly chilled to the desired serving temperature throughout the interior.



#### Perfect product presentation.

Liebherr glass door refrigerators are equipped with innovative LED lighting technology. Combined with special light covers, it ensures exceptionally uniform and bright yet energy-saving illumination of the products. The glass doors are tested to perform well in the most difficult humidity conditions.



#### Optimum energy efficiency, low operating costs.

The use of highly efficient LED lighting reduces the total energy consumption by 13 to 25 percent with the lighting switched on compared to similar models with fluorescent tubes. That lowers operating costs significantly — and the higher price of LED lighting pays itself off in a very short time.



#### Forced air cooling system.


Fan-assisted cooling system ensures that products are chilled quickly and that the temperature is distributed evenly even throughout the interior. The automatic fan cut-out switch minimises the loss of cold air when the door is open.

•



#### Ergonomic slimline door handle.

The sturdy slimline door handle is designed for intensive use. It is ergonomically positioned and easy to clean.



#### Reliable solution for maximum capacity.

The adjustable wire shelves have an extremely high loading capacity of up to 60 kg. They allow variable use of the interior – for all bottle sizes and packages.

•



#### Digital temperature display.

The digital temperature display on the FKvsl models tells the user the exact internal temperature and is easy to read from the outside at a glance.

Liebherr display refrigerators provide ideal conditions for high-impact and promotional product presentation. From the illuminated LED display to the glass door to the variable interior, these appliances offer many possibilities to perfectly present the products. The display can be individually designed with attractive branding options. Height-adjustable wire shelves enable flexible adaptation to different bottle sizes and packages. The powerful cooling system ensures rapid chilling for busy locations.



#### Attractive illuminated display.

The illuminated display with an LED interior light and a switch attracts attention to your products — or brand. The display panel can be customised as required. The installed LEDs are much more energy-efficient than conventional lighting.



#### scanner rails

Scanner rails are available as an accessory. These are clipped onto the shelves and hold paper inserts. These can be used for bar-codes, pricing tags or product branding.



Forced-air	dianta	- rofrie	o wario wa
rorcea-air	'aispia'	y retriq	erators

Total gross/net capacity	30
Exterior dimensions in mm (w/d/h)	6
Interior dimensions in mm (w/d/h)	40
Energy consumption in 24 h *	2.
General	
Cooling system	fo
Defrost	aı
Temperature range	+
External cabinet finish	st
Door/lid material	gl
Internal liner material	CO
Type of control	aı
Temperature display	in
Interior light	LI
Adjustable shelves	5
Shelf material	W
Shelf loading	4
Handle	eı
Lock	fit
Self-closing door	ye
Door hinges	ri
Gross/net weight	10
Climate rating	S
Sound power level	6
Refrigerant	R
Connection rating	3
Frequency/voltage	50
Accessories	

Plastic-coated wire shelf Protection bracket FKDv 3713 Premium BCDv

Ov 4313	
	_

368/292 litre	417/364 litre
600/670/1996	600/644/1990
464/478/1435	500/507/1622
2.098 kWh	2.000 kWh
forced-air	forced-air
automatic	automatic
+2°C to +15°C	+2°C to +12°C
steel/silver	steel/white
glass door	glass door
commercial grade moulded polystyrol	commercial grade moulded polystyrol
analogue controls	analogue controls
internal analogue	internal analogue
LED vert. lighting, switched in parallel with display	LED vert. lighting, switched in parallel with display
5	5
wire shelves plastic-coated	wire shelves plastic-coated
45 kg	45 kg
ergonomic slimline handle	ergonomic slimline handle
fitted	fitted
yes	yes
right, reversible on site	right, reversible on site
100/95 kg	103.5/94.1 kg
SN-ST	SN
60 dB(A)	55 dB(A)
R 600a	R 600a
3.0 A/320 W	3.0 A/250 W
50 Hz/220-240V~	50 Hz/220-240V~
	Also available with climate rating SN-ST
7113473	7740756
7790785	
7641603	7440710

\* Measured with light switched off



Forced-air refrigerators with glass door	FKvsl 5413 Premium	FKvsl 4113 Premium	FKvsl 3613 Premium	LED	FKvsl 2613 Premium	LED
Total gross/net capacity	572/536 litre	388/359 litre	348/320 litre		250/229 litre	
Exterior dimensions in mm (w/d/h)	750/730/1640	600/610/1800	600/610/1640		600/610/1250	
Interior dimensions in mm (w/d/h)	600/560/1452	470/440/1612	470/440/1452		470/440/1062	
Energy consumption in 24 h *	1.364 kWh	1.273 kWh	1.224 kWh		1.030 kWh	
General						
Cooling system	forced-air	forced-air	forced-air		forced-air	
Defrost	automatic	automatic	automatic		automatic	
Temperature range	+1°C to +15°C	+1°C to +15°C	+1°C to +15°C		+1°C to +15°C	
External cabinet finish	steel/silver	steel/silver	steel/silver		steel/silver	
Door/lid material	glass door	glass door	glass door		glass door	
Internal liner material	commercial grade moulded polystyrol	commercial grade moulded polystyrol	commercial grade moulded polystyrol		commercial grade moulded polystyrol	
Type of control	analogue controls	analogue controls	analogue controls		analogue controls	
Temperature display	external digital	external digital	external digital		external digital	
Interior light	LED lighting, with separate switch	LED lighting, with separate switch	LED lighting, with separate switch		LED lighting, with separate switch	
Adjustable shelves	5	5	5		4	
Shelf material	wire shelves plastic-coated	wire shelves plastic-coated	wire shelves plastic-coated		wire shelves plastic-coated	
Shelf loading	60 kg	45 kg	45 kg		45 kg	
Handle	ergonomic slimline handle	ergonomic slimline handle	ergonomic slimline handle		ergonomic slimline handle	
Lock	fitted	fitted	fitted		fitted	
Self-closing door	yes	yes	yes		yes	
Door hinges	right, reversible on site	right, reversible on site	right, reversible on site		right, reversible on site	
Gross/net weight	100/94 kg	85/79 kg	79/74 kg		64/60 kg	
Climate rating	SN-ST	SN-ST	SN-ST		SN-ST	
Sound power level	48 dB(A)	43 dB(A)	48 dB(A)		43 dB(A)	
Refrigerant	R 600a	R 600a	R 600a		R 600a	
Connection rating	1.5 A/200 W	1.5 A/180 W	1.5 A/160 W		1.0 A/150 W	
Frequency/voltage	50 Hz/220-240V~	50 Hz/220-240V~	50 Hz/220-240V~		50 Hz/220-240V~	
Accessories						
Plastic-coated wire shelf	7112415	7112467	7112467		7112467	
Castor base	9086381		9086321		9086321	
Protection bracket	7790739	7790747	7790773			
Adjustable legs	9590229		9590233		9590233	
Scanner rail		7641603	7641603		7641603	
Gravity feed shelf for bottles		9007659	9007659		9007659	

\*Measured with light switched off

14 15



Forced-air refrigerators with glass door	FKv 5443	FKv 4143	FKv 3643	FKv 2643
Total gross/net capacity	572/536 litre	388/359 litre	348/320 litre	250/229 litre
Exterior dimensions in mm (w/d/h)	750/730/1640	600/610/1800	600/610/1640	600/610/1250
Interior dimensions in mm (w/d/h)	600/560/1452	470/440/1612	470/440/1452	470/440/1062
Energy consumption in 24 h *	1.364 kWh	1.273 kWh	1.224 kWh	1.030 kWh
General	1.00 1 1.001	T.E. C. KHII	TEE TANK	1.000 KHIII
Cooling system	forced-air	forced-air	forced-air	forced-air
Defrost	automatic	automatic	automatic	automatic
Temperature range	+1°C to +15°C	+1°C to +15°C	+1°C to +15°C	+1°C to +15°C
External cabinet finish	steel/white	steel/white	steel/white	steel/white
Door/lid material	glass door	glass door	glass door	glass door
Internal liner material	commercial grade moulded polystyrol			
Type of control	analogue controls	analogue controls	analogue controls	analogue controls
Temperature display	external digital	external digital	external digital	external digital
Interior light	LED lighting, with separate switch			
Adjustable shelves	4	5	4	3
Shelf material	wire shelves plastic-coated	wire shelves plastic-coated	wire shelves plastic-coated	wire shelves plastic-coated
Shelf loading	60 kg	45 kg	45 kg	45 kg
Handle	ergonomic slimline handle	ergonomic slimline handle	ergonomic slimline handle	ergonomic slimline handle
Lock	fitted	fitted	fitted	fitted
Door hinges	right, reversible on site			
Gross/net weight	93/87 kg	81/75 kg	75/70 kg	61 / 57 kg
Climate rating	SN-ST	SN-ST	SN-ST	SN-ST
Sound power level	45 dB(A)	45 dB(A)	43 dB(A)	43 dB(A)
Refrigerant	R 600a	R 600a	R 600a	R 600a
Connection rating	1.5 A/200 W	1.5 A/180 W	1.5 A/160 W	1.0 A/150 W
Frequency/voltage	50 Hz/220-240V~	50 Hz/220-240V~	50 Hz/220-240V~	50 Hz/220-240V~
Accessories				
Plastic-coated wire shelf	7112415	7112467	7112467	7112467
Castor base	9086365		9086323	9086323
Scanner rail		7641603	7641603	7641603
Protection bracket	7790739	7790747	7790773	
Adjustable legs	9590229		9590233	9590233
Gravity feed shelf for bottles		9007659	9007659	9007659

\*Measured with light switched off



## The advantages at a glance



Optimised refrigeration components and increased insulation for lower energy consumption, thus contributing to lower operating costs. The high-performance fan-assisted cooling system rapidly cools down products to serving temperature and maintains temperature throughout the interior. And thanks to the seamless inner liner, the appliances are easy to clean and enable perfect hygiene.



#### Extremely sturdy – for professional applications.

Liebherr refrigerators are specially designed for intensive use in commercial applications: high-quality materials and careful production make them reliable and durable even in heavy-duty conditions. All components are rigorously checked in practical tests. The electronic and refrigeration components are well balanced for maximum reliability. Thus the appliances ensure performance and efficiency day after day.



#### Forced-air cooling system.

The high-performance fan-assisted cooling system rapidly cools down products. Adjustable wire shelves provide maximum flexibility, e.g. when storing bottles and packages of various sizes.



#### Product safety.

The sturdy lock prevents unauthorised access, so your products are always protected.

## Energy consumption in 24 h



#### Excellent energy efficiency.

Thanks to the highly efficient compressors and precision control system, Liebherr solid door appliances are very energy-efficient. The extra and highly effective insulation, in conjunction with the environmentally-friendly and highly efficient CFC free refrigerant R 600a, ensures reduced power consumption, resulting in outstanding eco-friendliness and low power and operating costs.



#### Large volume - easy care.

Thanks to the base grid, the appliance inner base can be used for heavy products such as beverage crates or kegs.

The moulded, seamless inner liner is odourless, very tough, durable and enables perfect hygiene thanks to the generously radiused, easy-to-clean corners.



#### High mobility.

No more strenuous lifting and carrying: two handles foamed in on the rear of the appliance as well as rear rollers on the appliance base make it easy to move the appliances for short distances.







Forced-air refrigerators	FKvsl 5410 Premium	FKvsl 3610 Premium	FKvsl 2610 Premium
Tabel survey look as used the	FF 4 / FOO Phys	000 (007 lb.)	040 (004 Phys
Total gross/net capacity	554/520 litre	333/307 litre	240/221 litre
Exterior dimensions in mm (w/d/h)	750/730/1640	600/610/1640	600/610/1250
Interior dimensions in mm (w/d/h)	600/560/1452	470/440/1452	470/440/1062
Energy consumption in 24 h	0.983 kWh	0.947 kWh	0.786 kWh
General			
Cooling system	forced-air	forced-air	forced-air
Defrost	automatic	automatic	automatic
Temperature range	+1°C to +15°C	+1°C to +15°C	+1°C to +15°C
External cabinet finish	steel/silver	steel/silver	steel/silver
Door/lid material	steel	steel	steel
Internal liner material	commercial grade moulded polystyrol	commercial grade moulded polystyrol	commercial grade moulded polystyrol
Type of control	analogue controls	analogue controls	analogue controls
Temperature display	external digital	external digital	external digital
Adjustable shelves	5	5	4
Shelf material	wire shelves plastic-coated	wire shelves plastic-coated	wire shelves plastic-coated
Shelf loading	60 kg	45 kg	45 kg
Handle	ergonomic slimline handle	ergonomic slimline handle	ergonomic slimline handle
Lock	fitted	fitted	fitted
Self-closing door	yes	yes	yes
Door hinges	right, reversible on site	right, reversible on site	right, reversible on site
Gross/net weight	80/73 kg	62/56 kg	52/47 kg
Climate rating	SN-T	SN-T	SN-T
Sound power level	48 dB(A)	48 dB(A)	48 dB(A)
Refrigerant	R 600a	R 600a	R 600a
Connection rating	1.5 A/150 W	1.5 A/130 W	1.0 A/120 W
Frequency/voltage	50 Hz/220-240V~	50 Hz/220-240V~	50 Hz/220 – 240V~
Accessories			
Plastic-coated wire shelf	7112415	7112467	7112467
Castor base	9086381	9086321	9086321
Protection bracket	7790739	7790773	
Adjustable legs	9590229	9590233	9590233
Scanner rail		7641603	7641603
Gravity feed shelf for bottles		9007659	9007659

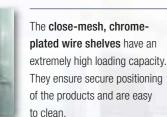


Forced-air refrigerators	FKv 5440	FKv 4140	FKv 3640	FKv 2640
Total gross/net capacity	554/520 litre	373/346 litre	333/307 litre	240/221 litre
Exterior dimensions in mm (w/d/h)	750/730/1640	600/610/1800	600/610/1640	600/610/1250
Interior dimensions in mm (w/d/h)	600/560/1452	470/440/1612	470/440/1452	470/440/1062
Energy consumption in 24 h	0.983 kWh	0.963 kWh	0.947 kWh	0.786 kWh
General				
Cooling system	forced-air	forced-air	forced-air	forced-air
Defrost	automatic	automatic	automatic	automatic
Temperature range	+1°C to +15°C	+1°C to +15°C	+1°C to +15°C	+1°C to +15°C
External cabinet finish	steel/white	steel/white	steel/white	steel/white
Door/lid material	steel	steel	steel	steel
Internal liner material	commercial grade moulded polystyrol			
Type of control	analogue controls	analogue controls	analogue controls	analogue controls
Temperature display	external digital	external digital	external digital	external digital
Adjustable shelves	4	5	4	3
Shelf material	wire shelves plastic-coated	wire shelves plastic-coated	wire shelves plastic-coated	wire shelves plastic-coated
Shelf loading	60 kg	45 kg	45 kg	45 kg
Handle	ergonomic slimline handle	ergonomic slimline handle	ergonomic slimline handle	ergonomic slimline handle
Lock	fitted	fitted	fitted	fitted
Door hinges	right, reversible on site			
Gross/net weight	77/71 kg	66/60 kg	60/55 kg	49/45 kg
Climate rating	SN-T	SN-T	SN-T	SN-T
Sound power level	45 dB(A)	45 dB(A)	48 dB(A)	48 dB(A)
Refrigerant	R 600a	R 600a	R 600a	R 600a
Connection rating	1.5 A/150 W	1.5 A/160 W	1.5 A/130 W	1.0 A/120 W
Frequency/voltage	50 Hz/220-240V~	50 Hz/220-240V~	50 Hz/220-240V~	50 Hz/220 – 240V~
Accessories				
Plastic-coated wire shelf	7112415	7112467	7112467	7112467
Castor base	9086365		9086323	9086323
Scanner rail		7641603	7641603	7641603
Protection bracket	7790739	7790747	7790773	
Adjustable legs	9590229		9590233	9590233
Gravity feed shelf for bottles		9007659	9007659	9007659

## The advantages at a glance



**Large storage capacity** on a small footprint.





The seamless **silver inner liner** is easy to clean and enables

perfect hygiene.



**Fan-assisted cooling system** ensures that drinks are chilled rapidly to serving temperature and that the temperature is distributed evenly throughout the interior.



The **LED interior light with a separate switch** is energy-efficient and promotes the products, thus supporting high-impact product presentation.

**High-quality glass door** ensures maximum energy efficiency and supports high-impact product presentation. FKv 503: The one-piece door frame in anti-fingerprint coated stainless steel is a unique and quality design feature.

HIS DE WIN

Adjustable temperature between +2 °C und +12 °C to suit individual needs.



The under-worktop appliances can easily be installed beneath a worktop and are therefore a spacing-saving alternative where floor space is limited.

Highly efficient and **energy-saving automatic defrosting** ensures that ice never builds up in the appliances. In addition, there is the option of initiating an additional defrost cycle on demand.

The natural refrigerant R 600a is CFC free, environmentally-friendly and, highly energy-efficient.



45kg

The **plastic-coated wire shelves** allow variable use of the interior for different bottle sizes and packages and have a loading capacity of up to 45 kg to ensure safe product storage.



**LED lighting** for optimum illumination of the interior. It helps to ensure excellent product presentation.

The **heavy-duty lock** prevents unauthorised access, so your products are always protected.

The glass door models provide a clear view, support promotional presentation and enable fast access to the products. The one-piece metal door frame combines durability with clean looks.



The **moulded inner liner** made of food-safe, commercial-grade polystyrol is odourless, very tough, durable and enables perfect hygiene thanks to the generously radiused, easy-to-clean corners.


FKUv 1663

An attractive eye-catcher and efficient refrigerator in one, Liebherr countertop refrigerators always put your products in the centre of attention. Thanks to the forced-air cooling system, drinks are chilled quickly to serving temperature, and the temperature is distributed evenly throughout the interior. Height-adjustable shelves enable individual adaptation to different packaging types or products. The high-insulating glass doors ensure product visibility with sales appeal.



#### Glass door with stainless steel frame.

The stainless steel appliance FKv 503 features a glass door with a stainless steel frame — a material combination with a very high quality appeal. The FKv 503 is designed to make a high-quality impression without excessive branding. The stainless steel exterior finish is highly polished with an anti-fingerprint coating. With minimal attention the unit remains looking in pristine condition. It is also extremely quiet making it ideal for a wide range of applications including e.g. meeting rooms or VIP hospitality.



#### Countertop cooler with display header.

The BCDv 1003 provides a conventional countertop solution with the potential for stronger brand focus. The unit combines a compact design with good use of space, powerful refrigeration and the renowned Liebherr build-quality. Ideal for reflecting the high quality of a product or brand.





Forced-air counter-top refrigerators	FKv 503 Premium	BCDv 1003
Total gross/net capacity	45/42 litre	85/77 litre
Exterior dimensions in mm (w/d/h)	425/450/612	497/548/816
Interior dimensions in mm (w/d/h)	338/270/516	430/360/544
Energy consumption in 24 h *	0.763 kWh	1.300 kWh
General		
Cooling system	forced-air	forced-air
Defrost	automatic	automatic
Temperature range	+2°C to +12°C	+2°C to +15°C
External cabinet finish	stainless steel	steel/silver
Door/lid material	glass door	glass door
Internal liner material	commercial grade moulded polystyrol	commercial grade moulded polystyrol
Type of control	analogue controls	analogue controls
Interior light	LED horizontal lighting, with separate switch and adjustable	LED horizontal lighting, switched in parallel with display
Adjustable shelves	2	2
Shelf material	Chrome-plated wire shelves	wire shelves plastic-coated
Shelf loading	30 kg	30 kg
Handle		recessed grip
Lock	fitted	fitted
Self-closing door		yes
Door hinges	right hand hinged, not reversible	right, reversible on site
Gross/net weight	32/31 kg	38/36 kg
Climate rating	SN-ST	SN-ST
Sound power level	39 dB(A)	53 dB(A)
Refrigerant	R 600a	R 600a
Connection rating	1.0 A/130 W	1.0 A/118 W
Frequency/voltage	50 Hz/220-240V~	50 Hz/220-240V~
Accessories		
Plastic-coated wire shelf		7740791
Scanner rail		7440727

\* Measured with light switched off

Floor space is often limited in bars and restaurants. In this case, under-worktop refrigerators are a space-saving solution: either with glass or solid doors. Designed for reliable operation in busy locations, the appliances are suitable both for siting underneath a worktop or as freestanding.



#### Precision electronic control system.

The FKUv models feature a sophisticated electronic controller with digital temperature display. The temperatures can be set accurately between +1°C and +15°C. The auto-defrost system works reliably even in the busiest and warmest locations. A choice of two humidity settings is available to adapt to a variety of products or operating conditions. Visual and audible door and temperature alarms alerts the user to a rise in temperature.



#### LED lighting / glass door.

The glass door appliances feature innovative LED lighting which has a separate switch and ensures exceptionally high stability of light intensity and colour with an extremely long service life and low power consumption. An insulated glass door (FKUv) allows optimum product presentation.



#### Maximum energy efficiency.

Extra and highly effective insulation, in conjunction with the environmentally-friendly CFC free refrigerant R 600a and highly efficient compressors, ensures maximum energy efficiency, which is also enhanced by the precision control system and energy-saving LED lighting. The result is extremely low running costs over many years of service.



For convenient use, the doors remain open at 90°, to allow easy loading or removal of larger quantities. At less than 60° the doors close automatically. That prevents the loss of cold air and helps to maintain the excellent energy efficiency of the appliances.



#### Suitable for under-worktop installation.

These table-height models can be sited beneath a worktop. A vent grille with a cross section of 200 cm<sup>2</sup> is required in the worktop for ventilation. If a ventilation grille is not integrated, the aperture must be at least 3 cm higher than the appliance height.



#### Reversible door hinges.

The reversible door hinges allow optimum adaptation to the installation site.









33

<b>Table-height refrigerators</b> with fan-assisted cooling	FKUv 1663 Premium	FKUv 1660 Premium	FKUv 1613 Premium	Forced-air table-height refrigerator with silver exterior finish	FKvesf 1803
Total gross/net capacity	141 / 130 litre	141 / 130 litre	141/130 litre	Total gross/net capacity	180/157 litre
Exterior dimensions in mm (w/d/h)	600/615/830	600/615/830	600/615/830	Exterior dimensions in mm (w/d/h)	600/600/850
Interior dimensions in mm (w/d/h)	440/435/670	440/435/670	440/435/670	Interior dimensions in mm (w/d/h)	513/441/702
Energy consumption in 24 h *	0.898 kWh	0.698 kWh	0.898 kWh	Height without worktop in mm	819
General				Energy consumption in 24 h *	1.200 kWh
Cooling system	forced-air	forced-air	forced-air	General	
Defrost	automatic	automatic	automatic	Cooling system	forced-air
Temperature range	+1°C to +15°C	+1°C to +15°C	+1°C to +15°C	Defrost	automatic
External cabinet finish	stainless steel	stainless steel	steel/white	Temperature range	+1°C to +15°C
Door/lid material	glass door	stainless steel	glass door	External cabinet finish	steel/silver
Internal liner material	moulded polystyrol (silver)	moulded polystyrol (silver)	commercial grade moulded polystyrol	Door/lid material	glass door
Type of control	electronic controller	electronic controller	electronic controller	Internal liner material	commercial grade moulded polystyrol
Temperature display	external digital	external digital	external digital	Type of control	analogue controls
Fault: warning signal	visual and audible	visual and audible	visual and audible	Temperature display	internal analogue
Interior light	LED lighting, with separate switch		LED lighting, with separate switch	Interior light	LED lighting, with separate switch
Adjustable shelves	3	3	3	Adjustable shelves	3
Shelf material	Chrome-plated wire shelves	Chrome-plated wire shelves	wire shelves plastic-coated	Shelf material	wire shelves plastic-coated
Shelf loading	45 kg	45 kg	45 kg	Shelf loading	45 kg
Lock	fitted	fitted	fitted	Lock	fitted
Self-closing door	yes	yes	yes	Door hinges	right, reversible on site
Door hinges	right, reversible on site	right, reversible on site	right, reversible on site	Gross/net weight	46/44 kg
Gross/net weight	46/43 kg	37/35 kg	45/42 kg	Climate rating	SN
Climate rating	ST	N-T	ST	Sound power level	43 dB(A)
Sound power level	42 dB(A)	45 dB(A)	42 dB(A)	Refrigerant	R 600a
Refrigerant	R 600a	R 600a	R 600a	Connection rating	1.5 A/120 W
Connection rating	1.0 A/120 W	1.0 A/100 W	1.0 A/120 W	Frequency/voltage	50 Hz/220-240V~
Frequency/voltage	50 Hz/220-240V~	50 Hz/220-240V~	50 Hz/220-240V~		
Also available with solid door			FKUv 1610	Accessories	
				Plastic-coated wire shelf	7112064
Accessories					
Plastic-coated wire shelf			7112313		
Chrome-plated wire shelf	7112321	7112321			
White stacking kit (GGU below/top)			9876691		
Stainless steel stacking kit (GGU below/top)	7777671	7777671			
Roller bars	9086607	9086607	9086607		

\*Measured with light switched off
32

## The advantages at a glance



liebherr beverage chest coolers are optimally equipped for continuous operation in professional applications. Reliable performance and efficiency are ensured by the durable, quiet compressor and highly effective insulation. The sturdy sliding glass lids seal tightly even during intensive use, prevent temperature loss and provide a clear view of the products. The fully adjustable temperature control ensures that temperatures are maintained at a constant level between +2 °C and +12 °C or +2 °C and +15 °C. Thanks to the one-piece steel housing and corrosion-resistant aluminium inner liner, the chest coolers are impact-resistant and easy to clean.



#### Sturdy sliding glass lid.

The sliding glass lids on the FT 2902 model are made of toughened, single-pane safety glass and enable high-impact product presentation.



#### Mobile with swivel castors.

The sturdy swivel castors make it easy to move the chests from place to place as often as required.

That is why all models are equipped with high-quality double swivel castors.

The combination of large surface areas for branding together with good mobility make Liebherr chest coolers ideal for outdoor events.



Chest coolers	FT 2900	FT 2902
Total gross/net capacity	282/247 litre	282/247 litre
Exterior dimensions in mm (w/d/h)	1030/628/910	1030/628/900
Interior dimensions in mm (w/d/h)	902/500/600	902/500/600
Energy consumption in 24 h	0.821 kWh	1.233 kWh
General		
Cooling system	static	static
Defrost	manual	manual
Temperature range	+2°C to +15°C	+2°C to +12°C
External cabinet finish	steel/white	steel/white
Door/lid material	aluminium	glass
Cover frame	silver	silver
Internal liner material	aluminium	aluminium
Type of control	analogue controls	analogue controls
Castors	swivel castors	swivel castors
Water drain	yes	yes
Lock	can be retrofitted	can be retrofitted
Gross/net weight	53/46 kg	55/48 kg
Climate rating	SN-ST	SN-ST
Sound power level	45 dB(A)	45 dB(A)
Refrigerant	R 600a	R 600a
Connection rating	1.0 A/120 W	1.0 A/150 W
Frequency/voltage	50 Hz/220-240V~	50 Hz/220-240V~
Accessories		
Cylinder lock for foamed lid	7042835	
Cylinder lock for glass sliding lid		7042845
Basket large	7112527	7112527
Basket small	7112525	7112525

#### Section: Refrigerators with glass door and solid door

#### Wire shelf

The shelves are coated with abrasion-resistant plastic and have a loading capacity of up to 45 kg (applies to 60 cm wide appliances) or 60 kg (applies to 70 cm wide appliances). Suitable for the models: FKv(sl).



#### Protection bracket

The sturdy protection bracket protects the condenser on the rear of the appliance and the underside of the appliance optimally against impacts during transportation of (larger) FKv(sI) models. Ideal for use when transporting appliances by lorry. Suitable for the models: FKv(sI) 54, FKv(sI) 41 and FKv(sI) 36.



#### Protection bracket for display protection

The protection bracket additionally safeguards the illuminated advertising display. The display protector can be folded back after the appliance has been installed, making it unnecessary to dismantle the protection bracket if the appliance is often moved. Suitable for model: FKDv 37.



#### Scanner rail

Price tags and scan codes can easily be displayed using the practical scanner rail. Easy to attach to the front of the grid shelves! The scanner rail inserts can also be used for branding purposes where several brands are on display. Suitable for the models: FKDv, BCDv, FKBvsl and FKv(sl) 26, 36 and 41.



#### Adjustable legs

The adjustable legs provide enough clearance from the floor to ensure easy and convenient cleaning underneath the appliance. Suitable for the models: FKv(sl) 26, 36 and 54.



#### Castor base

The sturdy castor base makes it easier to move refrigerators from place to place often. Its high-quality manufacture and quality guarantee long service life. Suitable for the models: FKv(sl) 26, 36 and 54.



#### Gravity feed shelf for bottles

On the practical gravity feed shelf, the 0.5 litre bottles are always to hand at the front. The gravity feed shelf can be drawn out on telescopic rails to replenish supplies. Suitable for the models: FKv(sl) 26, 36, 41.



#### Rollers for protection bracket

To facilitate beverage transport, two sturdy castors can be mounted directly on the protection bracket on the rear, thus allowing the appliance also to be easily moved as with a sack barrow. Suitable for the models: FKv(sl) 54, FKv(sl) 41 and FKv(sl) 36.

#### **Section: Under-worktop refrigerators**

#### Lock

The appliances are equipped with locks as. Several appliances can be locked with one key. Additional lock barrels with up to ten locks and keys are available for the FKUv 1610 and FKUv 1613 models.



#### Stacking kit

With the stacking kit, odour and temperature separation is possible on a small footprint. For example, any combination of the FKUv 16 refrigerators with dynamic cooling is possible.



#### Roller bars

The sturdy castors with a diameter of 30 mm make it easy to move the appliances from place to place. Their solid quality guarantee a long service life. Suitable for the models: FKUv.



#### Wire shelf

The shelves are coated with abrasion-resistant plastic and have a loading capacity of up to 45 kg. Suitable for the models: FKUv.



#### **Section: Chest coolers**

#### Lid lock

A lid lock can be installed on all chest coolers to secure the contents of the chest appliance.



#### Baskets

Products can be presented in a clearly sorted and attractive arrangement with the optional baskets. Suitable for all models.

# Subject to alterations. Printed in Germany by raff mediagroup. 7944227-00/3,365/06.2015

## Liebherr commercial appliances can be found at specialist retailers where providing first-class service and expert advice is their top priority.

You can find an overview of all Liebherr appliances in our main catalogues. Available in stores or on www.liebherr.com.

















#### **Smart communication on all fronts**



Download all catalogues and videos to your tablet quickly and easily for instant offl ine access.



A brief overview of Bordeaux wines and their producers, plus storage information.



operating system (Apple, Android etc.), and which device type

Learn all about our

current social media





The Liebherr-Hausgeräte YouTube channel provides interesting and helpful fi lms showing you the functions of Liebherr refrigerators and freezers.







News, product launches and special promotions can be found on our Facebook page, the Liebherr blog



