SKOPE

ActiveCore Series

General Display



Advanced Refrigeration System



Compliance Independently Verified



Food-Safe Keeps food below 5°C



High Efficiency Major Energy Savings



Full Warranty ActiveCore Series

Introducing ActiveCore 2 with:



R290 Natural Refrigerant A Green Choice



SKOPE-connect™ Puts you in control Soogle play









5 Year Warranty

ActiveCore™ Series



SKOPE Finance

Depend on us for flexible finance.

ActiveCore[™]

Our most advanced fridge series ever! Now with a 5 year warranty on every model.



Our two hire purchase finance options help you sell more SKOPE with less hassle. Help your customers stay ahead with the latest SKOPE refrigeration & extend their warranty protection.

Advantages to your Business

- A more reliable system
- Minimise your customer disruption
- Exceptional whole of life value from your fridge
- Peace of mind with a 5 year warranty protection



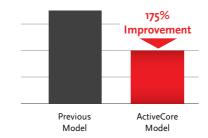
With our revolutionary interchangeable ActiveCore cartridge system for easy servicing

ActiveCore[™] vs previous model

Warranty - % of sales 2016



Warranty - Cost/call 2016



SKOPE SKOPE Two Finance Options Cashflow Boost Flexi Term Extended warranty protection for the agreement duration \odot 0 No repayments & interest free for the first 12 months \odot \odot Fixed term (5 years) Θ 0 Flexible term (1-5 years) Handback option at 12 months - you can return the equipment Θ **②** Θ Includes annual on-site preventative maintenance check for the agreement duration \odot **Based on SKOPE RRP ②** Θ Θ Based on the dealers negotiated price \odot Own the product at the end of your term



Quick & Easy Application

Online - application form www.skope.com/finance

Phone - speak to a Finance team member NZ 0800 947 5673 (opt. 4) AUS 1800 121 535 (opt. 4)



Fast Credit Approvals

1 hour - contracts up to \$10,000 Same Day - contracts over \$10,000

Both SKOPE Finance options require a deposit; 10% for Australia, 15% for New Zealand. Hire Purchase leases are subject to terms and conditions contained in the SKOPE Finance Hire Purchase agreement. A copy of the agreement can be obtained from SKOPE Finance. * ActiveCore Series - Full 5 Year Warranty Applies.

Multi-Purpose Refrigeration General Display & Storage

Fridges with ActiveCore technology reduce energy spend & widen the practical uses of the fridge – with an extensive range of options to choose from, a refrigeration solution can be created whatever the need.









Model Options

Features	TME-A	BME-A	SKT-A	SKB-A
	Top Mount	Bottom Mount	Top Mount	Bottom Mount
	TME650-A* 1 door	BME600-A 1 door	SKT500 X** 1 door	SKB600-A 1 door
	TME1000-A* 2 door	BME1200-A 2 door	SKT650-A 1 door	SKB900-A 2 door
	TME1500-A 3 door	BME1500-A 3 door	SKT1000-A 2 door	SKB1200-A 2 door
Colour			SKT1500-A 3 door	SKB1500-A 3 door
White / White - Exterior / Interior	•	•	•	•
Black / Black - Exterior / Interior		•	0	0
Black / White - Exterior / Interior		A	0	0
Stainless steel			0	0
Selected Dulux Powdercoat colour				
Door				
Glass (Double Low-E equivalent)	•	•	•	•
Solid			0	0
Tropical (heated glass)			0	0
Gen-3 Series look (Double Low-E)			0	
Locks				
Tab locks	•	•	•	•
Barrel door locks			0	0
Shelving				
Additional shelves	0	0	0	0
Gravity matting	O***	O***	0	0
Sign				
No sign		•		•
Sign panel	•		•	
Lit sign	0	Δ	0	0
Internal lights				
Side	•	•	•	•
Shelf	-		0	0
Remote unit				
Remote unit			0	0

[●] Standard O Option ■ BME1200-A only ▲ BME600-AC & BME1200-AC only (lit sign models) △ BME AC models only

 $^{\,^{\}star}$ Note: These models now come with R290 Natural Refrigerant and SKOPE-connect™ app

^{**} Note: this model does not include ActiveCore cartridge

^{***} Conditional; requires shelving change (contact SKOPE)

ActiveCore[™] **Series** TME

General Display

Upright fridges

Top mount design

Display and store food, drinks, and perishables, including flowers, chocolates, and wine.

Significantly reduce your refrigeration power bill and save money with ultra-energy efficient ActiveCore technology. These spacious fridges are cooler, quieter, and built to last for busy food service and commercial kitchens.



THIS FRIDGE CONTAINS: Easily removeable **ActiveCore**™ cartridge





TME1000N-A & TME1000N-AC



1111

111

TME1500-A & TME1500-AC

Standard Finish: White only Standard models: 1, 2 & 3 glass door

Current ActiveCore 2 models: R290 Natural Refrigerant, SKOPE-connect™



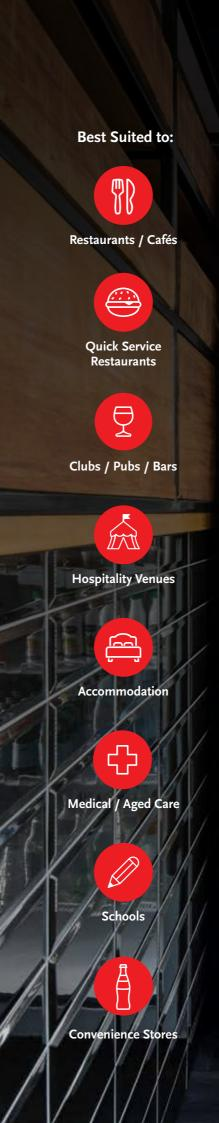












Quick Guide

ActiveCore™ **Series** TME \odot Premium build quality Display & store - \odot Food, drinks & perishables \odot ActiveCore[™] technology Market leading energy efficiency \odot \odot **SKOPE** premium controller \odot R290 Natural Refrigerant (1 & 2 door only) SKOPE-connect™ app (1 & 2 door only) \odot Solid & tropical door options See SKT range **Full colour options** See SKT range See SKT range Remote available Customisable See SKT range **Standard Features** Benefits **SKOPE** premium controller Easy to use with pre-programmed features Maximum performance, minimal ActiveCore[™] cartridge system energy & easy servicing Premium energy efficient glass Double Low-E equivalent Frameless glass door design Modern appealing look **SKOPE** patented **EZI-CLIP** Quick shelf set up & adjustment Showcasing products inside **Bright LED lighting** Door lock tabs Extra security

Branding opportunities

variations

Quiet operation

Chilled air directly onto products

Minimal internal temperature

Options

Sign panel

Slotted back panel

Optimal airflow design

Low noise fan system

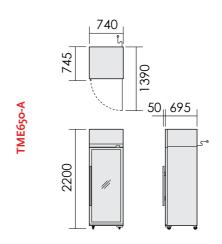
- Lit sign (AC model)
- Extra shelf & slides/clips
- Gravity feed shelving

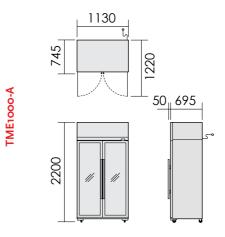
Specifications

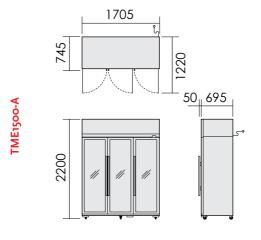
Specifications	TME650N-A	TME1000N-A	TME1500-A	
Fridge/Freezer - doors	r - doors Fridge - 1 Door Fridge - 2 Door		Fridge - 3 Door	
Self Contained/Remote			Self Contained	
Model ID	TME650N-A	TME1000N-A	TME1500-A	
External				
Dimensions (W x D x H mm)	740 x 745 x 2200	1130 x 745 x 2200	1705 x 745 x 2200	
Total floor area (m²)	0.55	0.84	1.27	
Weight (kg)	170	225	320	
Door (solid/glass)	Glass	Glass	Glass	
Remote duty (Watts @ -5°C SST)	N/A	N/A	N/A	
Breathes from / Expels air to	Upper front / top	Upper front / top	Upper front / top	
Sign	Sign panel	Sign panel	Sign panel	
Cabinet construction	Powdercoated steel	Powdercoated steel	Powdercoated steel	
Drainage (plumbing required)	No	No	No	
Brainage (pranioning required)	110	No	140	
Internal				
Gross volume (litres)	610	980	1497	
Lighting	1 x T8 LED tube	2 × T8 LED Tube	2 × T8 LED Tube and 1 × LED Module	
No. of shelves (per door)	5	5	5	
Shelf design	White plastic coated wire	White plastic coated wire	White plastic coated wire	
Total shelf area (m²)	1.46	2.35	3.69	
Product facings (600ml PET bottle)	40	70	110	
Performance				
MEPS category (M1-food & drinks, M2-drinks)	M1	Mı	Mı	
MEPS efficiency (kWh/24h/m²)				
@ Climate Class 3	3.56	3-43	4-95	
Temperature range	1°C - 4°C	1°C - 4°C	1°C - 4°C	
TEC (kWh/24h) @ Climate Class 3	2.67	3.72	8.07	
High efficiency model	Yes	Yes	Yes	
Maximum ambient temperature*	43°C	43°C	43°C	
Climate Class rating	5	5	5	
Removable ActiveCore cartridge	Yes	Yes	Yes	
Refrigerant / Charge	R290 / 99g	R290 / 99g	R134a / 475g	
Total display area (m²)	0.73	1.05	1.63	
Electrical				
Electrical power (kW)	0.84	0.96	1.15	
Current draw (Amps)	2.9	3.0	4.8	
10 Amp 3 pin plug	Yes	Yes	Yes	
Controller & temperature display	Electronic	Electronic	Electronic	

^{* 40°}C if cabinet is built-in

Line Drawings







Ventilation required

ActiveCore™ **Series BME**

General Display

Upright fridges

Bottom mount

Display and store food, drinks, and perishables, including flowers, chocolates, and wine.

Significantly reduce your refrigeration power bills and save money with ultra-energy efficient ActiveCore technology. These spacious fridges are cooler, quieter, and built to last for busy food service and commercial kitchens.











BME600N-A & BME600N-AC

BME1200N-A & BME1200N-AC

BME1500-A & BME1500-AC

Standard Finish: White only Standard models: 1, 2 & 3 glass door

Current ActiveCore 2 models: R290 Natural Refrigerant, SKOPE-connect™



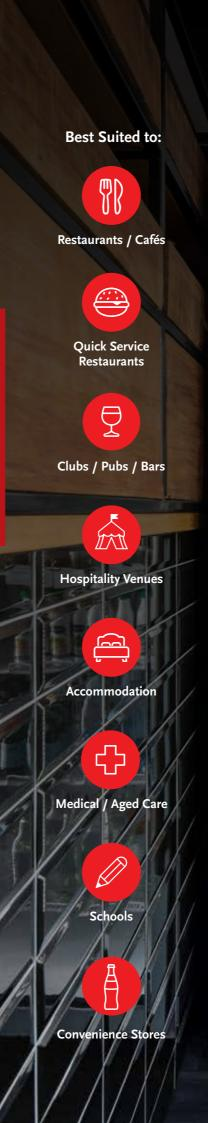












Quick Guide

ActiveCore[™] Series

ActiveCore [™] Series BME	
Premium build quality	⊘
Display & store - Food, drinks & perishables	⊘
ActiveCore [™] technology	⊘
Market leading energy efficiency	❷❷❷
SKOPE premium controller	⊘
Solid & tropical door options	See SKB range
Full colour options	See SKB range
Remote available	See SKB range
Customisable	See SKB range
Standard Features	Benefits
SKOPE premium controller	Easy to use with pre-programmed features
ActiveCore [™] cartridge system	Maximum performance, minimal energy & easy servicing
Premium energy efficient glass	Double Low-E equivalent
Frameless glass door design	Modern appealing look
SKOPE patented EZI-CLIP	Quick shelf set up & adjustment
Bright LED lighting	Showcasing products inside
Door lock tabs	Extra security
Sign panel	Branding opportunities
Slotted back panel	Chilled air directly onto products
Optimal airflow design	Minimal internal temperature variations
Low noise fan system	Quiet operation
Options	

Options

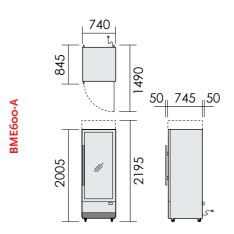
- Lit sign (AC model)
- Extra shelf & slides/clips
- Gravity feed shelving

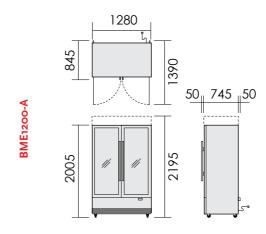
Specifications

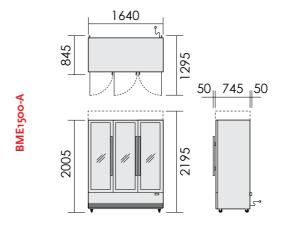
Specifications	BME6ooN-A	BME1200N-A	BME1500-A
Fridge/Freezer - doors	Fridge - 1 Door	Fridge - 2 Door	Fridge - 3 Door
Self Contained/Remote	Self Contained	Self Contained	Self Contained
Model ID	BME6ooN-A	BME1200N-A	BME1500-A
External			
Dimensions (W x D x H mm)	7.0 v 705 v 0005 (0105 (AC)	10°0 v 705 v 0005 (0105 (AC)	26 to 4 705 4 0005 (0105 (AC)
Total floor area (m²)	740 x 795 x 2005/2195 (AC)	1280 x 795 x 2005/2195 (AC)	1640 x 795 x 2005/2195 (AC)
Weight (kg)	0.63		1.34
Door (solid/glass)	185 Glass	245 Glass	330 Glass
Electronic controller			
	Yes	Yes	Yes
Remote duty (Watts @ -5°C SST)	N/A	N/A	N/A
Breathes from / Expels air to	Lower front / lower rear	Lower front / lower rear	Lower front / lower rear
Sign	No sign	No sign	No sign
Cabinet construction	Powdercoated steel	Powdercoated steel	Powdercoated steel
Drainage (plumbing required)	No	No	No
Internal			
Gross volume (litres)	584	1079	1433
Lighting	1 × T8 LED Tube	2 × T8 LED Tube	$2\times T8$ LED Tube and 1 \times LED Module
No. of shelves (per door)	5	5	5
Shelf design	4 x wire, 1 x s/s	4 x wire, 1 x s/s	4 x wire, 1 x s/s
Total shelf area (m²)	1.62	3.00	3.90
Product facings (600ml PET bottle)	45	80	95
Performance			
MEPS category (M1-food & drinks, M2-drinks)	Mı	Mı	Mı
MEPS efficiency (kWh/24h/m²) @ Climate Class 3	3.26	3.01	4-37
Temperature range	1°C - 4°C	1°C - 4°C 1°C - 4°C	
TEC (kWh/24h) @ Climate Class 3	2.29	3.43	6.63
High efficiency model	Yes	Yes	Yes
Maximum ambient temperature*	43°C	43°C	43°C
Climate Class rating	5	5	5
Removable ActiveCore cartridge	Yes	Yes	Yes
Refrigerant / Charge	R290 / 99g	R290 / 99g	R134a / 475g
Total display area (m²)	0.70	1.18	1.52
Electrical			
Electrical power (kW)	0.84	1.08	1.15
Current draw (Amps)	2.9	3.0	4.8
10 Amp 3 pin plug	Yes	Yes	Yes
Controller & temperature display	Electronic	Electronic	Electronic
Light switch on controller	Yes	Yes	Yes
-	I	I	1

^{* 40°}C if cabinet is built-in

Line Drawings







Ventilation required

ActiveCore[™] **Series** SKT

General Display

Upright fridges

Top mount design

Display and store food, drinks, and perishables, including flowers, chocolates, and wine.

All the great benefits of ultra-energy efficient ActiveCore technology, combined with lots of options not available in the standard TME and BME ranges. Customise your fridges perfectly to your space and enjoy quieter, cooler, cheaper refrigeration.



THIS FRIDGE CONTAINS: Easily removeable **ActiveCore**™ cartridge











SKT650-A & SKT650-AC

SKT1000-A & SKT1000-AC

SKT1500-A & SKT1500-AC

Standard finishes: White, black, selected Dulux Powdercoat colour (exterior & interior colour combinations) & Stainless steel (exterior & interior) Standard models: 1, 2 & 3 glass door

*Does not contain ActiveCore cartridge



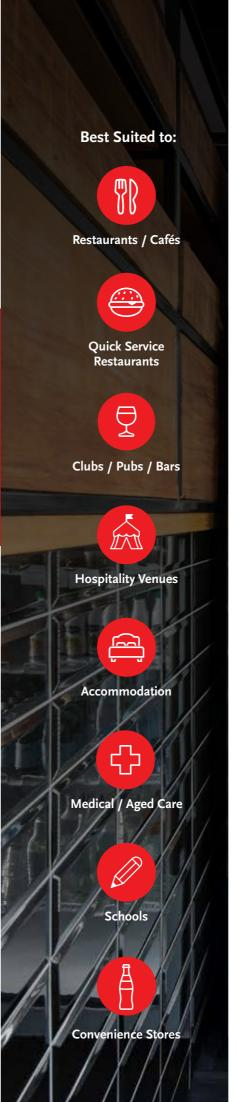








Coming Soon! ActiveCore 2 with R290 Natural Refrigerant and SKOPE-connect™ For ActiveCore 2 availability dates email skope@skope.com



Quick Guide

ActiveCore[™] Series

SKT	
Premium build quality	⊘
Display & store - Food, drinks & perishables	⊘
ActiveCore [™] technology	Ø
Market leading energy efficiency	⊘⊘⊘⊘⊘⊘⊘⊘
SKOPE premium controller	Ø
Solid & tropical door options	Ø
Full colour options	⊘
Remote available	⊘
Customisable	⊘
Customisable Standard Features	⊘ Benefits
Standard Features	Benefits Easy to use with
Standard Features SKOPE premium controller	Benefits Easy to use with pre-programmed features Maximum performance, minimal
Standard Features SKOPE premium controller ActiveCore cartridge system	Benefits Easy to use with pre-programmed features Maximum performance, minimal energy & easy servicing
Standard Features SKOPE premium controller ActiveCore— cartridge system Premium energy efficient glass	Benefits Easy to use with pre-programmed features Maximum performance, minimal energy & easy servicing Double Low-E equivalent
Standard Features SKOPE premium controller ActiveCore— cartridge system Premium energy efficient glass Frameless glass door design	Benefits Easy to use with pre-programmed features Maximum performance, minimal energy & easy servicing Double Low-E equivalent Modern appealing look

Branding opportunities Sign panel

Slotted back panel

Optimal airflow design

Low noise fan system

Options

- Stainless steel finish
- Full powdercoat colour range
- Remote
- Tropical heated glass
- Solid door
- Gen-3 series look (double Low-E Argon)
- Barrel door locks

- Lit sign (AC models)
- Extra shelf & slides/clips

Chilled air directly onto products

Minimal internal temperature

variations

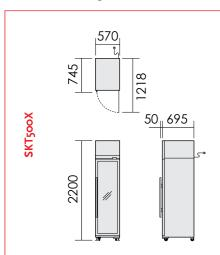
Quiet operation

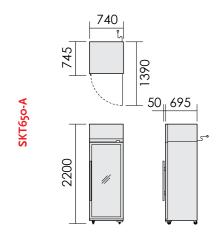
- Internal LED lighting (solid door)
- Gravity feed shelving
- Internal shelf lights
- Stainless steel punched shelves

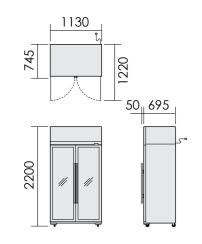
Specifications	SKT500X	SKT650-A		SKT1000-A	
Fridge/Freezer - doors	Fridge - 1 Door	Fridge - 1 Door		Fridge - 2 Doors	
Self Contained/Remote	Contained/Remote Self Contained		Remote	Self Contained Remote	
Model ID	SKT500X	SKT650-A SKT650r-A		SKT1000-A	SKT1000-A
External					
Dimensions (W x D x H mm)	570 x 745 x 2200	740 x 745 x :	2200	1130 x 745 x 2200	
Total floor area (m²)	0.43	0.55		0.84	
Weight (kg)	140	170		225	
Door (solid/glass)	Glass	Glass		Glass	
Electronic controller	Yes	Yes		Yes	
Remote duty (Watts @ -5°C SST)	N/A	N/A	585W	N/A	820W
Breathes from / Expels air to	Upper front / top	Upper front	/ top	Upper fro	ont / top
Sign	Sign panel	Sign pan	iel	Sign p	panel
Cabinet construction	Powdercoated steel	Powdercoate	d steel	Powdercoa	ated steel
Drainage (plumbing required)	No	No		No)
Internal					
Gross volume (litres)	445	610		980	
Lighting	1 x LED module	1 x LED module		2 x LED module	
No. of shelves (per door)	5	5		5	
Shelf design	Plastic coated wire	Plastic coated wire		Plastic coated wire	
Total shelf area (m²)	1.06	1.47		2.8	6
Product facings (600ml PET bottle)	30	40		70)
Performance					
MEPS category (M1-food & drinks, M2-drinks)	Mı	Mı		Mı	
MEPS efficiency (kWh/24h/m²) @ Climate Class 3	5-93	4.23		4.41	
Temperature range	1°C to 4°C	1°C to 4°	°C	1°C to 4°C	
TEC (kWh/24h) @ Climate Class 3	3.13	3.10		4.65	
High efficiency model	Yes	Yes		Yes	
Maximum ambient temperature*	40°C	43°C		43°C	
Climate Class rating	5	5		5	
Removable ActiveCore cartridge	No	Yes		Yes	
Refrigerant / Charge	R134a / 370g	R134a / 380g Specify		R134a / 380g	Specify
Total display area (m²)	0.53	0.73		1.0	6
Electrical					
Electrical power (kW)	0.72	0.84		0.96	
Current draw (Amps)	3	3.5		4	
10 Amp 3 pin plug	Yes	Yes		Yes	
Controller & temperature display	Electronic	Electron	ic	Electro	onic
Light switch on controller	Yes	Yes		Yes	

SKT1500-A			
Fridge - 3 Doors			
Self Contained	Remote		
SKT1500-A	SKT1500-A		
1705 x 74	5 X 2200		
1.:	27		
32	20		
Gla	ass		
Ye			
N/A	1190W		
Upper fro			
Sign			
Powderco			
N	0		
149			
3 x LED			
5			
Plastic co			
4-3			
110	0		
N	11		
4.	25		
1°C t	o 4°C		
	94		
	es		
43	°C		
	5		
	es		
R134a / 475g	Specify		
1.	63		
1.15			
4.8			
Y	es		
Elect	ronic		
Y	es		

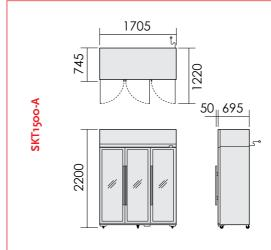
Line Drawings







Line Drawings



Ventilation required

ActiveCore[™] **Series** SKB

General Display

Upright fridges

Bottom mount design

Display and store food, drinks, and perishables, including flowers, chocolates, and wine.

All the great benefits of ultra-energy efficient ActiveCore technology, combined with lots of options not available in the standard TME and BME ranges. Customise your fridges perfectly to your space and enjoy quieter, cooler, cheaper refrigeration.



THIS FRIDGE CONTAINS: Easily removeable **ActiveCore**™ cartridge











SKB600-A & SKB600-AC

SKB900-A & SKB900-AC

SKB1200-A & SKB1200-AC

SKB1500-A & SKB1500-AC

Standard finishes: White, black, selected Dulux Powdercoat colour (exterior & interior colour combinations) & Stainless steel (exterior & interior) Standard models: 1, 2 & 3 glass door











Coming Soon! ActiveCore 2 with R290 Natural Refrigerant and SKOPE-connect™ For ActiveCore 2 availability dates email skope@skope.com



Quick Guide

ActiveCore™ Series

SKB	
Premium build quality	⊘
Display & store - Food, drinks & perishables	Ø
ActiveCore [™] technology	⊘
Market leading energy efficiency	⊘
SKOPE premium controller	❷❷
Solid & tropical door options	⊘
Full colour options	
Remote available	❷❷
Customisable	⊘
Standard Features	Benefits
SKOPE premium controller	Easy to use with pre-programmed features
ActiveCore - cartridge system	Maximum performance, minimal energy & easy servicing
Premium energy efficient glass	Double Low-E equivalent

Frameless glass door design

SKOPE patented EZI-CLIP

Bright LED lighting

Door lock tabs

Sign panel

Slotted back panel

Optimal airflow design

Low noise fan system

Options

- Stainless steel finish
- Full powdercoat colour range
- Remote
- Tropical heated glass
- Solid door
- **Barrel door locks**

Lit sign (AC models)

Modern appealing look

Branding opportunities

Extra security

variations

Quiet operation

Quick shelf set up & adjustment

Chilled air directly onto products

Minimal internal temperature

Showcasing products inside

- Extra shelf & slides/clips
- Internal LED lighting (solid door)
- Gravity feed shelving
- Internal shelf lights
- Stainless steel punched shelves

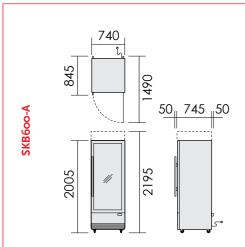
	· C	• •	
21	oecifi	catio	วทร

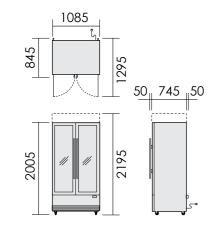
Specifications	SKB600-A		SKB900-A		SKB1200-A		
Fridge/Freezer - doors	Fridge - 1 Door		Fridge - 2 Doors		Fridge - 2 Doors		
Self Contained/Remote	Self Contained	Remote	Self Contained	Remote	Self Contained	Remote	
Model ID	SKB6	ioo-A	SKB9	00-A	SKB1:	200-A	
External							
Dimensions (W x D x H mm)	740 x 795 x 20			1085 x 795 x 2005/2195 (AC)		1280 x 795 x 2005/2195 (AC)	
Total floor area (m²)	0.			0.86		1.08	
Weight (kg)	18		220		245		
Door (solid/glass) Electronic controller		iss		Glass		Glass	
		es		es		res	
Remote duty	N/A	585W @ -5°C	N/A	800W @ -5°C	N/A	900W @ -5°C	
Breathes from / Expels air to		/ Lower rear	Lower front / Lower rear			/ Lower rear	
Sign		Sign	No S			Sign	
Cabinet construction		ated steel		ated steel		pated steel	
Drainage (plumbing required)	N	0	N	0	N	lo	
Internal							
Gross volume (litres)	584		880		1079		
Lighting	1 x LED	module	2 x LED module		2 x LED module		
No. of shelves (per door)	5		5		5		
Shelf design	4 x Wire	& 1 x S/S	4 x Wire & 1 x S/S		4 x Wire & 1 x S/S		
Total shelf area (m²)	1.62		2.50		3.	00	
Product facings (600ml PET bottle)	45		60		8	Во	
Performance							
MEPS category (M1-food & drinks, M2-drinks)	M1		M	M1		Лι	
MEPS efficiency (kWh/24h/m²) @ Climate Class 3	4-35		4.04		3.86		
Temperature range	1°C to	o 4°C	1°C to 4°C		1°C to 4°C		
TEC (kWh/24h) @ Climate Class 3	3.05		3.97		4-55		
High efficiency model	Ye	es	Yes		Yes		
Maximum ambient temperature*	43°C		43°C		4:	3°C	
Climate Class rating	5		5		5		
Removable ActiveCore cartridge	Yes		Yes		Yes		
Refrigerant / Charge	R134a / 380g	Specify	R134a / 380g	Specify	R134a / 380g	Specify	
Total display area (m²)	0	.7	0.98		1.18		
Electrical							
Electrical power (kW)	0.84	tbc	1.08	tbc	1.08	tbc	
Current draw (Amps)	3.5	tbc	4.5	tbc	4.5	tbc	
10 Amp 3 pin plug		es	4-3 Ye			es es	
Controller & temperature display		ronic		ronic		tronic	
Light switch on controller	Ye	es	Ye	es	Y	'es	

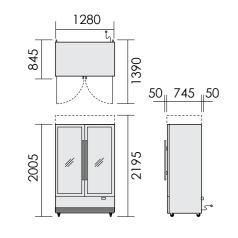
^{*40°}C if cabinet is built-in

SKT1	500-A	
	· 3 Doors	
Self Contained Remote		
SKB1	500-A	
J. D.	,	
	x 2005/2195	
	27	
	ass	
Ye		
N/A	1190W @ -5°C	
	/ Lower rear	
	Sign	
	pated steel	
N	lo	
	133	
3 x LED	module	
	5	
4 x Wire & 1 x S/S		
3.85		
9	95	
N	И1	
4	.05	
1°C t	to 4°C	
	99	
	es	
43	3°C	
	5	
Y	es	
R134a / 475g Specify		
1.	48	
1.15	tbc	
4.8	tbc	
Y	'es	
	tronic	
Y	'es	

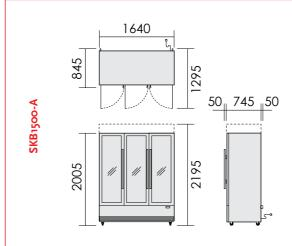
Line Drawings







Line Drawings




Ventilation required



meet the new generation of cool







skope.com/activecore

Head Office

New Zealand

SKOPE Industries Limited 57 Princess Street PO Box 1091 Christchurch 8140 New Zealand International Tel: +64 (3) 983 3800

Customer Services

Australia

Freephone: 1800 121 535 Email: skope@skope.com

DEALER

Practical Products 51 Paramount Drive Wangara WA 6065 Phone: 08 9302 1299

Email: sales@practicalproducts.com.au

