

# **BLUE SEAL EVOLUTION SERIES®**

# **ELECTRIC GRIDDLE 1200mm**

EP518-B, EP518-CB, EP518-LS, EP518-RB

- Heavy-duty thermostatic electric griddle
- 20mm thick griddle plate
- Ribbed plate options
- Mirror chromed plate options
- Top weld sealed plates
- 18kW heating elements
- Separate left, centre and right heat zones
- 3 models of base unit
- 1 model of refrigerated base with two GN 2/1 drawers
- Rear rollers
- Stainless steel exterior
- Easy clean
- Easy service
- Fully modular



**EP518-LS** 

## **Overall Construction**

#### Griddle

- 20mm thick machined top plates standard
- Optional ribbed plate sections
- Optional mirror finish hard chrome plates
- 2.5mm thick 304 stainless steel splash guards sides and rear
- 2.5mm thick grease channel
- 3 thermostatic control zones
- $\bullet$  Welded hob surround with 1.5mm 304 stainless steel bull nose
- Side panels 1.2mm 304 stainless steel
- Splashback 1.2mm 304 stainless steel
- Vitreous enamelled control panel
- Stainless steel grease drawer
- $\bullet$  Overlapping finish at front and rear of plate for easy clean

## Bench mount (supplied as -B model)

- Four 63mm dia. heavy-duty 1.2mm 304 stainless steel bench legs with adjustable feet.
- Adjustable height 80mm 105mm

#### Cabinet base (supplied as -CB model)

- Fully modular for match suite finish
- Double skin 0.9mm 304 stainless steel interior and exterior
- $\bullet$  Optional GN 1/1 4 position racking kit (1 or 2 cabinet bays)
- Up to eight 65mm GN 1/1 capacity
- 63mm dia. heavy-duty 1.2mm 304 stainless steel legs with two adjustable feet at front and two rollers at rear

## Leg stand (supplied as -LS model)

- Fully modular for matched suite finish
- Framed top for connection to Griddle
- 63mm dia. heavy-duty 1.2mm 304 stainless steel legs with two adjustable feet at front and two rollers at rear
- Fully modular framed stand shelf with 0.9mm 304 stainless steel finish
- Quick assembly design



# **BLUE SEAL EVOLUTION SERIES®**

# ECTRIC GRIDDLE 1200mm

EP518-B, EP518-CB, EP518-LS, EP518-RB

## **Specifications**

#### Griddle

## Elements

9 x 2kw stainless steel sheathed heating elements

## Electrical requirements

16.2kW

400-415Vac, 50/60Hz, 3P+N+E

#### Phase loading

25A L1 25A L2 L3 25A

#### Plate

Cooking surface 1192mm x 530mm, 6318cm2

#### Electrical connection

#### Refrigerated Base

#### Type

Ventilated system

#### Refrigerant

R134a (160grams) Climate classification

T - tropical

## Electrical connection

220-240Vac, 50Hz, 1.8A, 1P+N+E 3 pin 10A plug cordset fitted

## **Dimensions**

## Bench models

Width 1200mm Depth 812mm

Height 315mm

Incl. splashback 485mm

### All models (excluding Bench model)

Width 1200mm

Depth 812mm

Height 915mm

Incl. splashback 1085mm

## Nett weight

## Bench and Leg Stand models

134kg

## Cabinet Base and Refrigerated Base models

180kg

## Packing data

## Bench and Leg Stand models

1.36m3, 192kg Width 1245mm

Depth 870mm

Height 1255mm

## Cabinet Base and Refrigerated Base models

1.36m3, 260kg

Width 1245mm

Depth 870mm

Height 1255mm

#### **Options**

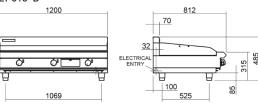
Adjustable feet at rear

Joining caps

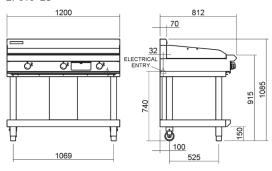
Ribbed plate options

Mirror chromed plate options

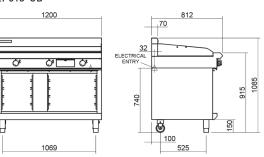
#### EP518-B



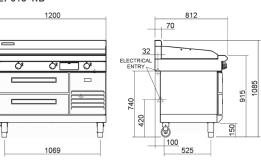
#### EP518-LS

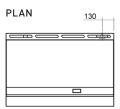


#### EP518-CB



## **EP518-RB**





# WA DEALER PRACTICAL PRODUCTS PTY LTD

PH: 08 9302 1299 51 Paramount Dr Wangara WA 6065 sales@practicalproducts.com.au www.practicalproducts.com.au

an Ali Group Company

