

Modular Cooking Range Line 900XP 6-Burner Gas Boiling Top, 10 kW

ITEM #	
MODEL #	
NAME #	
SIS #	
AIA#	



Modular Cooking Range Line 900XP 6-Burner Gas Boiling Top, 10 kW

391012 (E9GCGL6C0M)

6-burner (10 kW each) gas boiling top

Short Form Specification

Item No.

To be installed on open base installations, bridging supports or cantilever systems. High efficiency flower flame burners with continuous power regulation and optimized combustion. Flame failure device as standard on burners to protect against accidental extinguishing. Exterior panels of unit in stainless steel with Scotch Brite finish. Pan supports in heavy duty cast iron. Extra strength work top in heavy duty 2 mm stainless steel. Rightangled side edges to allow flush-fitting junction between units.

Main Features

- Unit to be mounted on open base cupboards, bridging supports or cantilever systems.
- The six 10 kW high efficiency burners are available in two different sizes to suit high performing cooking requirements of the most
 - demanding customers:
 -60 mm burners with continuous power regulation from 1,5 to 6 kW
- -100 mm burners with continuous power regulation from 2.2 kW to 10 kW
- Gas appliance supplied for use with natural or LPG gas, conversion jets supplied as standard.
- Large sized pan support in cast iron (stainless steel as option) with long center fins to allow the use of the largest down to the smallest
- Burners with optimized combustion.
- Flame failure device on each burner protects against gas leakage when accidental extinguishing of the flame occurs.
- Protected pilot light.
- The special design of the control knob system guarantees against water infiltration.
- IPX5 water protection.

Construction

- Unit is 930 mm deep to give a larger working surface area.
- All exterior panels in Stainless Steel with Scotch Brite finishing.
- AISI 304 stainless steel worktop, 2mm thick.
- Model has right-angled side edges to allow flush fitting joints between units, eliminating gaps and possible dirt traps.

206170 🗖

Optional Accessories

 Junction sealing kit 	PNC
Draught diverter, 150 mm diameter	206086 ☐ PNC 206132 ☐
Matching ring for flue condenser	,PNC
150 mm diameterKit 4 wheels - 2 swivelling with	206133 ☐ PNC
brake - it is mandatory to install base support and wheels	206135 🗖
 Support for bridge type installation, 1200mm 	PNC 206139 □
 Support for bridge type installation, 1400mm 	PNC 206140 □
 Support for bridge type installation, 1600mm 	PNC 206141
 Single burner radiant plate for 	PNC

APPROVAL:

pan support



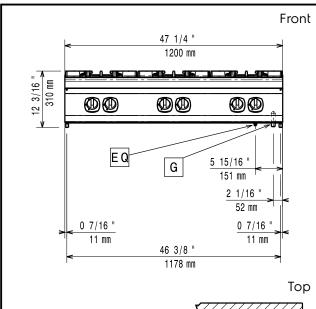
Modular Cooking Range Line 900XP 6-Burner Gas Boiling Top, 10 kW

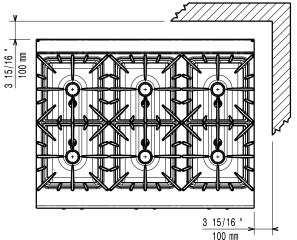
 Frontal kicking strip, 1200mm (not refr-freezer base) 	for PNC 206178
 Flue condenser for 1 module, 150 r diameter 	nm PNC 206246
 Water column with swivel arm (wa column extension not included) 	ter PNC 206289
Water column extension for 900 lin	ne PNC 206290
 Stainless steel double grid for 2 burners 	PNC 206298 □
• Chimney upstand, 1200mm	PNC 206306 □
 Wok pan support for open burners (700/900) 	s PNC 206363
 Base support for feet or wheels - 1200mm (700/900) 	PNC 206368 □
• Rear paneling - 1200mm (700/900) PNC 206376
 Kit town gas nozzles (G150) for 90 gas boiling top 	0 PNC 206384
• Side handrail-right/left hand (900)	XP)PNC 216044
• Frontal handrail, 1200mm	PNC 216049
• Frontal handrail, 1600mm	PNC 216050
 Large handrail - portioning shelf, 400mm 	PNC 216185
 Large handrail - portioning shelf, 800mm 	PNC 216186
 2 side covering panels for top appliances 	PNC 216278 □
Pressure regulator for gas units	PNC 927225



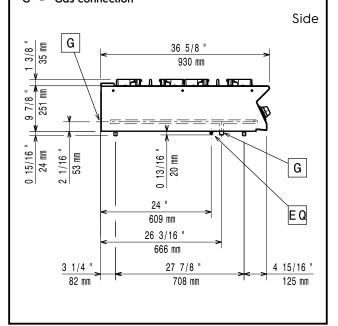


Modular Cooking Range Line 900XP 6-Burner Gas Boiling Top, 10





Equipotential screw Gas connection



Gas

Gas Power:

391012 (E9GCGL6C0M) 204540 Btu/hr (60 kW) LPG;Natural Gas Gas Type Option:

1/2" Gas Inlet:

7" w.c. (17.4 mbar) Natural gas - Pressure: LPG Gas Pressure: 11" w.c. (27.7 mbar)

Key Information:

Front Burners Power: 10 - 10 kW **Back Burners Power:** 10 - 10 kW Middle Burners Power: 10 - 0/10 - 0 kW

Back Burners Dimension -

Ø 100 Ø 100 mm

Front Burners Dimension mm

Ø 100 Ø 100

Middle Burners Dimension -

Ø 100 Ø 100

Net weight: 110 kg Shipping weight: 135 kg Shipping height: 540 mm Shipping width: 1020 mm Shipping depth: 1300 mm Shipping volume: 0.72 m³

If appliance is set up or next to or against temperature sensitive furniture or similar, a safety gap of approximately 150 mm should be maintained or some form of heat insulation fitted.



Modular Cooking Range Line 900XP 6-Burner Gas Boiling Top, 10 kW