900XP 400mm Electric Fry Top, Smooth Brushed Chrome Plate

Modular Cooking Range Line 900XP 400mm Electric Fry Top, **Smooth Brushed Chrome Plate**





391357 (E9IINDAOMCA)

Half module electric Fry Top with smooth brushed chrome cooking Plate, horizontal, thermostatic control, scraper and sTopper included

391398 (E9IINIAOMCA) Half module electric Fry Top with smooth brushed chrome cooking Plate, horizontal, 230V, thermostatic control, scraper and sTopper included

Short Form Specification

Item No.

Smooth cooking surface in brushed chrome. Temperature range from 120°C to 280°C. To be installed on open base installations, bridging supports or cantilever systems. Removable drawer below the cooking surface for the collection of grease and fat. Body and work top of unit entirely in stainless steel with Scotch Brite finish. Extra strength work top in heavy duty 2 mm stainless steel. Right-angled side edges to allow flush-fitting junction between units.

Main Features

- Unit to be mounted on open base cupboards, bridging supports or cantilever systems.
- Large drain hole on cooking surface permits the draining of fat into large 1 liter collector placed under the cooking surface.
- Electric elements in incoloy positioned under the cooking plate.
- Safety thermostat and thermostatic control.
- Stainless steel high splash guards on the rear and sides of cooking surface. Splash guards can be easily removed for cleaning and are dishwasher-
- The special design of the control knob system guarantees against water infiltration.
- IPX5 water protection.
- Temperature range from 120° up to 280°C.
- Rough brushed chrome surface is highly resistant to scratches and facilitates cleaning operations at the end of the day.
- Scraper for smooth plate included as standard.

Construction

- Unit is 930 mm deep to give a larger working surface area.
- All exterior panels in Stainless Steel with Scotch Brite finishing.
- AISI 304 stainless steel worktop, 2mm thick.
- Model has right-angled side edges to allow flush fitting joints between units, eliminating gaps and possible dirt traps.
- Cooking surface 15mm thick brushed chrome for optimum grilling results and ease of use.
- Cooking surface completely smooth.

Included Accessories

 1 of Scraper for smooth plate fry tops 	PNC 164255
1 of Stopper for fry top with horizontal plate	PNC 206296

Optional Accessories

400mm

 Scraper for smooth plate fry tops 	PNC 164255
 Junction sealing kit 	PNC
-	206086 🗖
• Support for bridge type installation,	PNC 206137
800mm	
• Support for bridge type installation,	PNC 206138
1000mm	
• Support for bridge type installation,	PNC 206139
1200mm	
• Support for bridge type installation,	PNC 206140
1400mm	
• Support for bridge type installation,	PNC 206141
1600mm	
• Water drain for half module fry tops	PNC 206153

Support for bridge type installation, PNC 206154

APPROVAL:



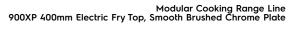


Modular Cooking Range Line 900XP 400mm Electric Fry Top, Smooth Brushed Chrome Plate

• Stopper for fry top with horizontal plate	PNC 206296 □
Back handrail 800mm, Marine	PNC 206308
Back handrail 1200mm, Marine	PNC 206309 □
 Grease/oil kit container for 700 line frytops (half and module) and 900 line frytops (module) 	PNC 206346 □
• Chimney grid net, 400mm (700XP/900)	PNC 206400 □
• Side handrail-right/left hand (900XP)	PNC 216044
• Frontal handrail, 400mm	PNC 216046
• Frontal handrail, 800mm	PNC 216047
• Frontal handrail, 1200mm	PNC 216049
• Frontal handrail, 1600mm	PNC 216050
• Large handrail - portioning shelf, 400mm	PNC 216185 🗅
• Large handrail - portioning shelf, 800mm	PNC 216186 🗅
 2 side covering panels for top appliances 	PNC 216278

WA DEALER PRACTICAL PRODUCTS PTY LTD

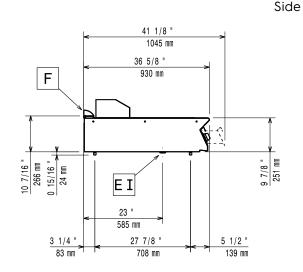
PH: 08 9302 1299 51 Paramount Dr Wangara WA 6065 sales@practicalproducts.com.au www.practicalproducts.com.au







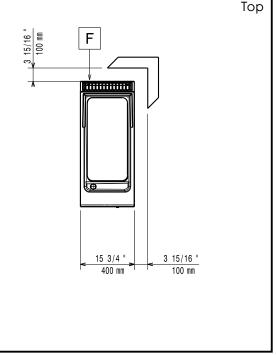
Modular Cooking Range Line 900XP 400mm Electric Fry Top, Smooth Brushed Chrome Plate



Electrical inlet (power)

Equipotential screw

EQ



Electric

Supply voltage:

391357 (E9IINDAOMCA) 380-400 V/3 ph/50/60 Hz **391398 (E9IINIAOMCA)** 230 V/3 ph/50/60 Hz

Total Watts: 7.5 kW

Predisposed for:

380-400V 3~ 50/60Hz

391357 (E9IINDAOMCA) 6,7-7,5kW

Key Information:

Cooking surface width: 330 mm Cooking surface depth: 700 mm Working Temperature MIN: 120 °C Working Temperature MAX: 280 °C External dimensions, Width: 400 mm External dimensions, Height: 250 mm External dimensions, Depth: 930 mm Net weight: 55 kg Shipping weight: 65 kg Shipping height: 540 mm Shipping width: 460 mm 1020 mm Shipping depth: 0.25 m³ Shipping volume:

If appliance is set up or next to or against temperature sensitive furniture or similar, a safety gap of approximately 150 mm should be maintained or some form of heat insulation fitted.

WA DEALER PRACTICAL PRODUCTS PTY LTD

PH: 08 9302 1299 51 Paramount Dr Wangara WA 6065 sales@practicalproducts.com.au www.practicalproducts.com.au

Modular Cooking Range Line 900XP 400mm Electric Fry Top, Smooth Brushed Chrome Plate



