

The Australian owned and designed\* Trueheat RC Series of Gas Cooking Equipment has been developed for the restaurant and cafe market with a high quality finish, designed to fulfill the busy demands within a commercial kitchen.

Sturdy range matched infill benches with stand.

Note: Legs, feet and shelf can be removed to allow infill bench to be suspended between units on either side. (Hardware not included).

## **DIMENSIONS & WEIGHT**

Working height: 910mm

External Dimension: 300W x 803D x 1125H mm

Net Weight:15kg

## **SHIPPING DATA**

Shipping Dimensions: 395W x 935D x 310H mm

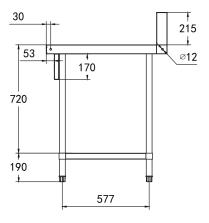
Shipping Weight: 17kg

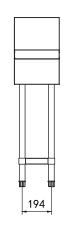
SPECIFICATIONS ARE SUBJECT TO CHANGE WITHOUT NOTICE.

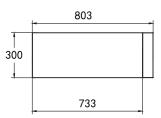
## RCSPR3

## 300mm WIDE INFILL BENCHES









<sup>\*</sup>manufactured in China