



**CB249A** 



# Self-contained ice maker - Sprayer system Daily production up to 34 kg

Brema's new Green Tech CB range offers self-contained ice machines for bench top, under bench or free-standing installation. These machines produce attractive, crystalline cubes weighing 13g which rapidly chill and enhance the appearance of any beverage.

The Brema CB249A is a bench top ice cube machine that produces 29kg of ice per 24 hours and has storage capacity of 9kg.

The CB range of self-contained ice cube machines is the perfect fit for cafes, restaurants, hotels, bars and nightclubs.

# **Features**

- Compact and crystal cube
- AISI 304 SS Scotch Brite finish
- Tropical class +43°C rated
- Removable and cleanable antiscale filter
- Air cooling system
- Easy cleanable internal rounded surfaces
- HCFC-Free insulated storage
- **RoHS Free**
- Disappearing insulated door Electromechanical operation
- ON-OFF rocker switch
- 9kg storage capacity
- Produces 13g cubes


















### Accessories

- Water inlet hose
- Drainage hose
- External water filter
- Pressure limiting valve
- Plastic ice scoop
- 5mm plastic feet (4)



Green Tech Design



Side openings for better ventilation




Easy cleanable internal rounded surfaces



Plug-in electrical connection

# Ice cube size



# Production 24h

Air temp.	Water temp.	kg
10° C	7° C	34
21° C	15° C	29
220 C	21º C	26

# 3 Years Warranty

### Certifications available for this model







































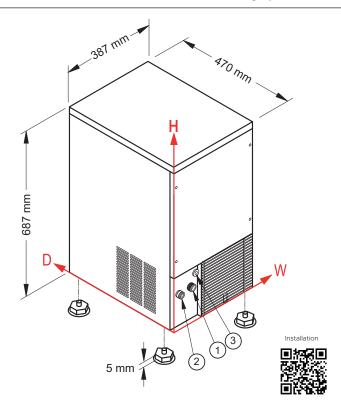


# **CB249A**





# Self-contained ice maker - Sprayer system Daily production up to 34 kg



# Working conditions

#### Location: Indoor

	Min	Max
Ambient temperature	+10°C	+43°C
Water temperature	+3°C	+32°C
Voltage	-10%	+10%
Water inlet pressure	1bar (14 psi)	6bar (84 psi)

# WA DEALER PRACTICAL PRODUCTS PTY LTD

PH: 08 9302 1299 51 Paramount Dr Wangara WA 6065 sales@practicalproducts.com.au www.practicalproducts.com.au

## Connections

All measures are referred to the rear bottom-left corner (W-H-Ø)

(1) Water in.: 130mm - 145mm - 3/4" (2) Water out.: 49mm - 140mm - 24mm

 $\left(3\right)$  Electrical connections.: 95mm - 209mm

# **Technical Information**

Production in 24h	29kg	
Store capacity, up to	9kg	
Cooling system	А	
Kind of cube (standard)	D-13g	
Kind of cube (non-stock)	A-18g, C-33g, E-42g	
Refrigerant	R452A	
Standard voltage	240V ~ 50 Hz - 10A (lead with plug supplied)	
Energy consumption	270W	
Fuse	10A	

All the technical information need to be considered at the following conditions: Sizes without feet

Standard Cube (13 g)

Ambient temperature +21°C Water temperature +15°C

Average power consumption at +43°C (standard voltage)

Finish	AISI 304 stainless steel
Clearance	100mm sides + back
Water consumption	A: 5.1 l/kg
Sizes (W-D-H)	387 - 470 - 687
Sizes with pack (W-D-H)	440 - 520 - 860
Net weight	32.5kg
Gross weight	39kg

Models and specifications are subject to change without notice