

IMO032SSC | Self-Contained 31kg Solid Cube Ice Machine

Ice Machines



IM0032SSC

SELF-CONTAINED 31KG SOLID CUBE ICE MACHINE

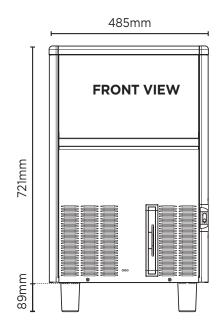


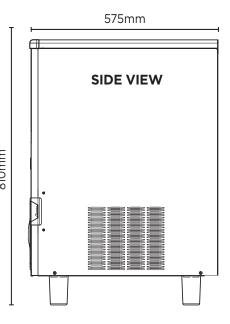


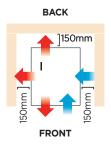


IM0032SSC | Self-Contained 31kg Solid Cube Ice Machine

Ice Machines







DIMENSIONS

Width

Depth

Height

External (mm)

485

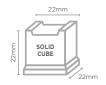
575

721

ICE PRODUCED PER 24 HRS. EISWÜRFEL FRODUKTIONIN 24 STD.

Ice Dimensions





S	
O	
ь	
⋖	
U	
ш	
U	
Ш	
4	
S	

Model	IM0032SSC
Part Number	3935135
Legs (mm)	89
Maximum Daily Production	31kg
Storage Bin Capacity	17kg
Power Input	380W
Energy Consumption	7.5Kwh / 24hrs
Water Consumption	3.75L/h
Net Weight	51kg
Packaged Dimensions	550 x 640 x 840 mm
Refrigerant	R134a
Plug Supplied	Yes, 1 x 10A
Self-Contained Machine	Yes
Storage Bin Compatibility	N/A
Maximum Ambient Temp.	40°C
Type of Ice Produced	Solid
Weight of Ice	20g
Colour	Stainless Steel
Warranty	3 Years Parts, 1 Year Labour
Warranty Service	Bromic Extra Care

WA DEALER PRACTICAL PRODUCTS PTY LTD

PH: 08 9302 1299 51 Paramount Dr Wangara WA 6065 sales@practicalproducts.com.au www.practicalproducts.com.au

^{*} External height excludes feet

^{*} Production is based on kg/24hr at 10°C air & 10°C water