

IMO065SSC | Self-Contained 59kg Solid Cube Ice Machine

Ice Machines



IM0065SSC

SELF-CONTAINED 59KG SOLID CUBE ICE MACHINE

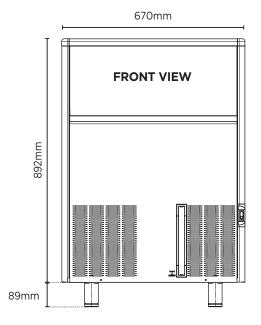


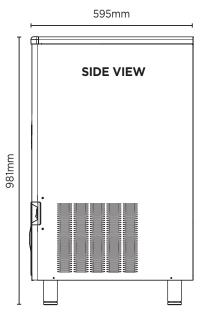


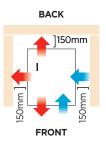


IMO065SSC | Self-Contained 59kg Solid Cube Ice Machine

Ice Machines







DIMENSIONS

Width

Depth

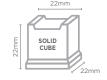
Height

ICE PRODUCED PER 24 HRS. EISWÜRFEL PRODUKTION IN 24 STD.

Ice Dimensions



SPECIFICATIONS



Model	IM0065SSC
Part Number	3935148
Legs (mm)	89
Maximum Daily Production	59kg
Storage Bin Capacity	33kg
Power Input	650W
Energy Consumption	13Kwh / 24hrs
Water Consumption	9.0L/h
Net Weight	74kg
Packaged Dimensions	740 x 670 x 1080 mm
Refrigerant	R134a
Plug Supplied	Yes, 1 x 10A
Self-Contained Machine	Yes
Storage Bin Compatibility	N/A
Maximum Ambient Temp.	40°C
Type of Ice Produced	Solid
Weight of Ice	20g
Colour	Stainless Steel
Warranty	3 Years Parts, 1 Year Labour
Warranty Service	Bromic Extra Care

WA DEALER PRACTICAL PRODUCTS PTY LTD

External (mm)

670

595

892

PH: 08 9302 1299 51 Paramount Dr Wangara WA 6065 sales@practicalproducts.com.au www.practicalproducts.com.au

^{*} External height excludes feet

 $^{^{*}}$ Production is based on kg/24hr at 10°C air & 10°C water