

IMO113SSC | Self-Contained 115kg Solid Cube Ice Machine

Ice Machines



IM0113SS

SELF-CONTAINED 115KG SOLID CUBE ICE MACHINE

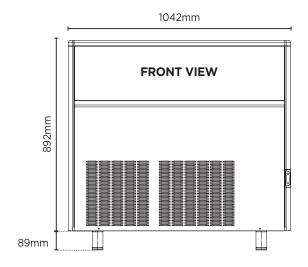


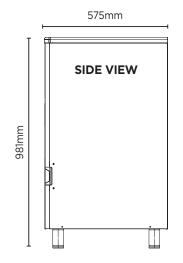


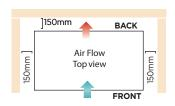


IMO113SSC | Self-Contained 115kg Solid Cube Ice Machine

Ice Machines

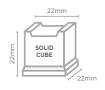






Ice Dimensions





	116 114 112					10
	110					20
STD.	108					
NIN24	102			-		30
EISWÜRFEL PRODUKTION IN24STD.	98		n n			
PROD	98		/			
VIEE S	92					35
EISV	88					
	84				- 1	
	82				, i	
	78	25	20	15		0°C

SNO		External (mm)
$\frac{8}{2}$	Width	1042
ž	Depth	575
Ш	Height	892
<u></u>		

Model	IM0113SSC
Part Number	3935123
Legs (mm)	89
Maximum Daily Production	115kg
Storage Bin Capacity	50kg
Power Input	1750W
Energy Consumption	24Kwh / 24hrs
Water Consumption	20.8L/h
Net Weight	97kg
Packaged Dimensions	1100 x 640 x 1080 mm
Refrigerant	R404a
Plug Supplied	Yes, 1 x 10A
Self-Contained Machine	Yes
Storage Bin Compatibility	N/A
Maximum Ambient Temp.	40°C
Type of Ice Produced	Solid
Weight of Ice	20g
Colour	Stainless Steel
Warranty	3 Years Parts, 1 Year Labour
Warranty Service	Bromic Extra Care

WA DEALER PRACTICAL PRODUCTS PTY LTD

PH: 08 9302 1299 51 Paramount Dr Wangara WA 6065 sales@practicalproducts.com.au www.practicalproducts.com.au

^{*} External height excludes feet

 $^{^{*}}$ Production is based on kg/24hr at 10°C air & 10°C water