



Convotherm 4 Deluxe easyTouch Combi Steamer

C4DEST12.20D ELECTRIC DIRECT STEAM 24 x 1/1 GN or 12 x 2/1 GN

- Direct steam system
- Natural Smart Climate[™] (ACS+) cooking methods: Steam, Combi-steam, Convection
- Natural Smart Climate[™] extra functions:
 - Crisp&Tasty 5 moisture-removal settings
 - BakePro 5 levels of traditional baking
 - HumidityPro 5 humidity settings
 - Controllable fan 5 speed settings
- easyTouch 10" TFT HiRes glass touch display (capacitive)
- ConvoClean+ fully automatic cleaning system with eco, regular and express modes, including optional single-dose dispensing
- HygieniCare
- WiFi and Ethernet interface (LAN)
- USB port integrated in the control panel
- Steam generated by injecting water into the oven chamber
- Triple glass appliance door
- · Right-hinged appliance door
- · Disappearing door

Standard Features

- · Cooking methods:
- Steam (30-130°C) with guaranteed steam saturation
- Combi-steam (30-250 °C) with automatic moisture control
- Convection (30-250 °C) with optimised heat transfer
- · Operation of easyTouch user interface:
 - 10" TFT HiRes glass touch display (capacitive)
 - Smooth-action, quick reacting scrolling function
- Climate Management
 - Natural Smart ClimateTM (ACS+), HumidityPro, Crisp&Tasty
- Quality Management
 - Airflow Management, BakePro, Multi-point core temperature probe
 - Preheat and cool down function
- Production Management
- Automatic cooking with Press&Go with up to 399 cooking profiles
- Integrated cookbook with 7 different categories
- TrayTimer load management for different products at the same time (manual mode)
- TrayView load management for automatic cooking of different products using Press&Go
- Favourites management
- HACCP data storage
- USB port
- ecoCooking energy-save function
- LT cooking (low temperature cooking) / Delta-T cooking
- Cook&Hold cook and hold in one process
- Autostart
- Regenerate+ flexible multi-mode rethermalisation function with preselect





- Cleaning Management:
 - ConvoClean+ fully automatic cleaning system
 - Quick access to individually created and saved cleaning profiles
- Cleaning scheduler
- FilterCare interface
- HygieniCare: safety by antibacterial surfaces
 - Hygenic Steam Function
 - Hygienic Handles
 - SteamDisinfect
- Door handle with sure-shut function
- Adjustable appliance feet, from 100 mm to 125 mm
- · Integrated recoil hand shower

Options

- Steam and vapour removal (built-in condensation hood)
- · Sous-vide sensor, with external socket
- Core temperature sensor, with external socket
- Marine model
- · Available in various voltages

Accessories

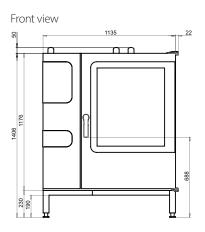
- ConvoLink HACCP and cooking profile management PC software
- · ConvoVent 4 condensation hood with grease filter
- ConvoVent 4+ condensation hood with grease and odour
- Banquet system package: plate rack, mobile shelf rack, transport trolley, thermal cover (individual items are available)
- Care products for ConvoClean+ fully automatic cleaning system (multiple and single-dose dispensing)



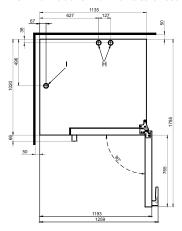


Convotherm 4 Deluxe easyTouch Combi Steamer

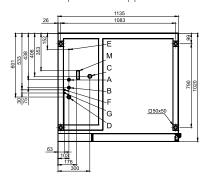
C4DEST12.20D ELECTRIC DIRECT STEAM 24 x 1/1 GN or 12 x 2/1 GN



View from above with wall clearances



Connection positions in appliance floor



- Water connection (for water injection)
- Water connection (for cleaning, recoil hand shower)
- Drain connection DN 50
- Electrical connection
- Equipotential bonding
- Rinse aid connection
- G Cleaning agent connection
 H Air vent Ø 50 mm
- Dry air intake Ø 50 mm
- M Safety overflow 80 mm x 25 mm RJ45 Ethernet port

Width Depth 1020 mm Weight 256 kg PACKED DIMENSIONS 1410 mm 1170 mm 1615 mm Depth Height Weight (including cleaning system) 301 kg

Safety clearances* 50 mm Left (larger recommended for servicing) 50 mm Top (for ventilation) 500 mm *Heat sources must lie at a minimum distance of 500 mm from the

INSTALLATION REQUIREMENTS

For precise installation instructions please refer to the units installation manual

LOADING CAPACITY

DIMENSIONS

 $Max.\,number\,of\,food\,containers$

Shelf distance	68mm
GN 1/1 (with standard loading trolley)	24
GN 2/1 (with standard loading trolley)	12
Max. loading weight GN 1/1 / 600 x 400	
Per combi steamer	120 kg
Per shelf	15 kg

ELECTRICAL SUPPLY

3N~ 400V 50/60Hz (3P+N+E)

Rated power consumption	33.7 kW
Rated current	48.7 A
Fuse	50 A
RCD (GFCI), frequency converter	Type A
(singlephase)	(recommended)
	type B/F (optional)

ecial voltage options available on request. Connection to an energy optimisation system as standard.

WATER CONNECTION

Water supply

2 x G 3/4" permanent connection, optionally including

2 x G 3/4" permanent connection, connecting pipe (min. DN13 / 1/2")

150 - 600 kPa (1.5 - 6 bar) Appliance drain

(recommended) or funnel waste trap DN50 (min. internal Ø: 46 mm) Slope for waste-water pipe

WATER QUALITY

Drinking water

(install water treatment system if necessary)
Treated tap water for water injection
Untreated tap water for cleaning, recoil hand shower

Total hardness

4-7 °dh / 70-125 ppm / 7-13°TH/5-9°e 4-20°dh/70-360 ppm/ Cleaning, recoil hand shower (hard water) 7-35 °TH / 5-25 °e

Properties

CI- (chloride) max. 60 mg/l Cl₂ (free chlorine) SO₄²- (sulphate) max. 0.2 mg/l max. 150 mg/l Fe (iron) max. 0.1 mg/l Temperature max. 40°C Electrical conductivity min. 20 uS/cm

EMISSIONS

Heat output

6900 kJ/h / 1.92 kW 7800 kJ/h / 2.17 kW Latent heat Sensible heat Waste water temperature max. 80 °C max. 70 dBA Noise during operation

