



Convotherm 4 Deluxe easyTouch Combi Steamer

C4DGST12.20D GAS DIRECT STEAM 24 x 1/1 GN or 12 x 2/1 GN

- · Direct steam system
- Natural Smart Climate[™] (ACS+) cooking methods: Steam, Combi-steam, Convection
- Natural Smart Climate[™] extra functions:
 - Crisp&Tasty 5 moisture-removal settings
 - BakePro 5 levels of traditional baking
 - HumidityPro 5 humidity settings
 - Controllable fan 5 speed settings
- easyTouch 10" TFT HiRes glass touch display (capacitive)
- ConvoClean+ fully automatic cleaning system with eco, regular and express modes, including optional single-dose dispensing
- HygieniCare
- WiFi and Ethernet interface (LAN)
- USB port integrated in the control panel
- Steam generated by injecting water into the oven chamber
- Triple glass appliance door
- · Right-hinged appliance door
- Disappearing door

Standard Features

- · Cooking methods:
- Steam (30-130°C) with guaranteed steam saturation
- Combi-steam (30-250 °C) with automatic moisture control
- Convection (30-250 °C) with optimised heat transfer
- · Operation of easyTouch user interface:
- 10" TFT HiRes glass touch display (capacitive)
- Smooth-action, quick reacting scrolling function
- Climate Management
 - Natural Smart ClimateTM (ACS+), HumidityPro, Crisp&Tasty
- · Quality Management
 - Airflow Management, BakePro, Multi-point core temperature probe
 - Preheat and cool down function
- Production Management
- Automatic cooking with Press&Go with up to 399 cooking profiles
- Integrated cookbook with 7 different categories
- TrayTimer load management for different products at the same time (manual mode)
- TrayView load management for automatic cooking of different products using Press&Go
- Favourites management
- HACCP data storage
- USB port
- ecoCooking energy-save function
- LT cooking (low temperature cooking) / Delta-T cooking
- Cook&Hold cook and hold in one process
- Autostart
- Regenerate+ flexible multi-mode rethermalisation function with preselect





- Cleaning Management:
 - ConvoClean+ fully automatic cleaning system
 - Quick access to individually created and saved cleaning profiles
 - Cleaning scheduler
- FilterCare interface
- HygieniCare: safety by antibacterial surfaces
 - Hygenic Steam Function
 - Hygienic Handles
 - SteamDisinfect
- Door handle with sure-shut function
- Adjustable appliance feet, from 100 mm to 125 mm
- · Integrated recoil hand shower

Options

- Steam and vapour removal (built-in condensation hood)
- · Sous-vide sensor, with external socket
- Core temperature sensor, with external socket
- Available in various voltages

Accessories

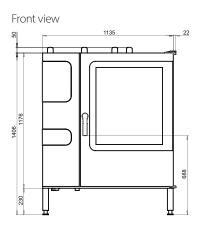
- ConvoLink HACCP and cooking profile management PC software
- Banquet system package: plate rack, mobile shelf rack, transport trolley, thermal cover (individual items are available)
- Care products for ConvoClean+ fully automatic cleaning system (multiple and single-dose dispensing)



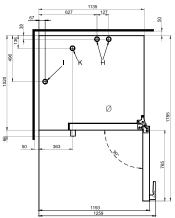


Convotherm 4 Deluxe easyTouch Combi Steamer

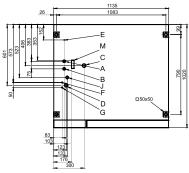
C4DGST12.20D GAS DIRECT STEAM 24 x 1/1 GN or 12 x 2/1 GN



View from above with wall clearances



Connection positions in appliance floor



- Water connection (for water injection)
 Water connection (for cleaning, recoil hand shower)
- Drain connection DN 50 Electrical connection
- Equipotential bonding Rinse aid connection
- Cleaning agent connection Air vent Ø 50 mm
- Dry air intake Ø 50 mm
- Gas supply
- Exhaust outlet Ø 60.3 mm Safety overflow 80 mm x 25 mm
- RJ45 Ethernet port

DIMENSIONS
Width
Donth

1247 mm Depth Height Weight 1406 mm 288 kg

PACKED DIMENSIONS

1410 mm 1170 mm Width Depth Height Weight (including cleaning system)
Safety clearances* 50 mm

Left (larger recommended for servicing) Top (for ventilation) 1000 mm *Heat sources must lie at a minimum distance of 500 mm from the appliance.

INSTALLATION REQUIREMENTS

For precise installation instructions please refer to the units installation manual

LOADING CAPACITY

Max. number of food containers

Shelf distance GN 1/1 (with standard loading trolley) GN 2/1 (with standard loading trolley)
Max. loading weight GN 1/1 / 600 x 400

Per combi steamer Per shelf 15 kg

FLECTRICAL SUPPLY

1N~ 230-240V 50/60Hz (1P+N+E)

0.6 kW Rated current y converter Type A (single phase) (recommended), type B/F (optional) RCD (GFCI), frequency converter 3 Pin plug (10 Amp)

GAS SUPPLY

Gas Connection for natural or LPG Installation conditions customer premise Nominal gas consumption 115 MJ/hr 115 MJ/hr Convection power output Steam generator output Supply flow pressure

1.13 kPa – 3 kPa Natural gas 2.75 kPa - 4 kPa

WATER CONNECTION

 $\label{eq:water_supply} \begin{tabular}{ll} Water supply \\ 2\times G \ 3/4" \ permanent \ connection, \ optionally \ including \end{tabular}$

connecting pipe (min. DN13 / 1/2")

150 - 600 kPa (1.5 - 6 bar) Flow pressure

Appliance drain Drain version

Permanent connection (recommended) or funnel waste trap

DN50 (min. internal Ø: 46 mm) Slope for waste-water pipe

WATER QUALITY

Drinking water

(install water treatment system if necessary)
Treated tap water for water injection
Untreated tap water for cleaning, recoil hand shower

Total hardness

4-7 °dh / 70-125 ppm / Injection (soft water) Cleaning, recoil hand shower (hard water) 4-20 °dh / 70-360 ppm / 7-35 °TH / 5-25 °e

Properties

6.5 - 8.5 pH Cl- (chloride) max. 60 mg/l Cl₂ (free chlorine) SO₄²- (sulphate) max. 0.2 mg/l max. 150 mg/l Fe (iron) max. 0.1 mg/l Temperature min. 20 μS/cm Electrical conductivity

EMISSIONS Heat output

Latent heat Sensible heat 8200 kJ/h / 2.28 kW 11000 kJ/h / 3.06 kW Waste water temperature max 70 dBA Noise during operation