

# REGTANGULAR HEATED WELL



Hatco Heat–Max Rectangular Heated Wells are specially designed to hold a wide variety of foods, including soups, curry, gravies and a variety of toppings, providing flexibility. A variety of optional adapter kit provides different operation needs.

The temperature is monitored by an electronic controller for optimum results. All units are equipped with a control panel featuring three temperature set points from 50°C to 100°C and an energy saving low power mode that saves electricity during off–peak hours. Heat is evenly distributed throughout the unit to hold foods at desired temperatures and the insulated stainless steel design provides easy maintenance and durable performance.



## FEATURES INCLUDE:

- Three temperature set points from 50°C (122°F) to 100°C (212°F).
- Energy saving low power mode.
- Insulated stainless steel design.
- "Anti-Drip" design of well edge prevents water, sauce and condensation from flowing to the outside of unit.
- Four optional adapter kit for soup kettle, sauce warmer, steam warming and reheating pre-cooked pasta.
- Drain for easy cleaning and maintenance.
- Available in freestanding or built-in models.

A full range of accessories are available including ladles and steamers for specific requirements





Model RCTHW-1E with optional Steamer Plate Adaptor

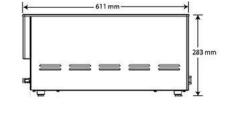






### HEAT-MAX HEATED WELLS Models RCTHW-1E, RCTHW-1B

(Hamen) (Prote) Eltano Decks 0-0 J. - 368 mr



FRONT VIEW

SIDE VIEW

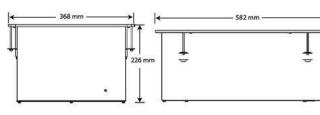
#### **Model RCTHW-1E**

#### **SPECIFICATIONS**

Model	Type of well	ĸw	Shipping Weight
RCTHW-1E	Rectangular Single Well	3kw	10kg
RCTHW-1B	Rectangular Single Built-in	3kw	11kg

#### NOTE: RCTHW-1B AVAILABLE TO ORDER ONLY

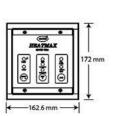
15A GPO required



FRONT VIEW

SIDE VIEW

#### Model RCTHW-1B



**Control Box** 

#### DIMENSIONS

RCTHW-1E: 368W x 611D x 283H mm RCTHW-1B: 368W x 582D x 226H mm

WELL DIMENSIONS: 305W x 510L x 160D mm

#### **CUT-OUT DIMENSIONS**

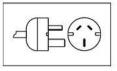
RCTHW-1B: Unit 335W x 550D mm Control Box 141W x148H mm

VOLTAGE 220 ~ 240 volts, 50/60Hz, Single Phase

#### CORD LOCATION

Back side of unit. Supplied with 15A plug

#### PLUG CONFIGURATIONS





Sauce Warmer Adapter

- Soup Kettle Adapter
- Steamer Plate
- Pasta Cooker Tray
- Stainless Steel Noodle Ladle
- □ 4 Liter (4 Quart) Sauce Pan w/Lid
- 7 Liter (7 Quart) Soup Pan w/Lid



**RCTHW-LADLE** 



**RCTHW-SK** Soup Kettle Adapter





**Steamer Plate** 



Pasta Cooker Tray



WA DEALER PRACTICAL PRODUCTS PTY LTD

PH: 08 9302 1299 51 Paramount Dr Wangara WA 6065 sales@practicalproducts.com.au www.practicalproducts.com.au