

# **Data sheet**

# RATIONAL

# iCombi® Classic 62G



#### Capacity

- > 6 lengthwise insertion for 2/1 GN-Accessories
- > Removable standard racks with 68 mm insertion distance
- Wide range of accessories for various cooking processes such as grilling, braising or baking
- For use with 2/1, 1/1, 2/4 GN-Accessories

#### Combi-steamer mode

- > Steam 30 °C 130 °C
- > Convection 30 °C 300 °C
- Combination of steam and convection from 30 °C - 300 °C

#### ClimaPlus

- > Climate management humidity measurement and control
- > Humidity adjustment in 10% increments

#### Description

> Combi-steamer in accordance with DIN 18866 for most cooking methods used in commercial kitchens for the optional use of steam and convection, individually, successively or together.

# Unit description and functional features

#### **Cooking functions**

- > ClimaPlus: Active climate management in the cooking chamber, which constantly measures and regulates the humidity and ensures effective dehumidification with high productivity, cooking quality and low energy consumption. The humidity is set in 10% increments and can be tracked on the digital display for accurate manual cooking.
- > Dynamic air turbulence in the cooking chamber due to the reversing high-performance fan wheel with five manually programmable fan wheel speeds. The optimal energy input results in a high level of uniformity and short cooking times.
- > Effective steam generator for optimal steam performance even at low temperatures below 100 °C
- > Integrated, maintenance-free grease separation system with no additional grease filter
- > Cool-down function for fast cooling of the cooking chamber by means of a fan wheel
- Core temperature measurement using a core temperature sensor and optional positioning aid (accessories)
- > Delta-T cooking for particularly gentle preparation with minimal cooking losses
- > Digital temperature display adjustable in °C or °F, display of target and actual values
- > Digital display of the cooking chamber humidity and time, display of target and actual values
- Individual programming of up to 100 single or multi-level cooking programmes with up to 12 increments
- > Individual adjustment of the cooking parameters time, temperature and humidity of a programme increment during operation
- > Easy transfer of cooking programmes to other cooking systems with a USB stick
- > Integrated hand shower with automatic return and switchable spray and single jet function
- > Energy-saving, long-life LED lighting in the cooking chamber with high colour rendering for quick detection of the current state of food
- > Free hotlines for questions regarding technology and application support (ChefLine)

### Occupational and operational safety

- > Electronic safety temperature limiter for steam generator and convection heating
- > Integrated fan wheel brake
- > Use of Active Green cleaner tabs and care tabs (solid matter cleaner) for optimal work safety
- > HACCP data memory and output via USB
- > Tested according to national and international standards for unsupervised operation
- > Maximum rack height not higher than 1.6 m when using a RATIONAL base frame
- > Ergonomic door handle with right/left opening and door closing function

# Networking

- > Integrated, IP-protected USB interface for local data exchange
- > Optional integrated, IP-protected Ethernet interface
- > Optional integrated WLAN interface (including Ethernet interface)

# Cleaning and care

- Non-mains pressure dependent automatic cleaning and care system for cooking cabinet and steam generator
- > Care system: Automatic cleaning and descaling of steam generator
- > 4 different cleaning programmes for unsupervised cleaning, even overnight
- > Simple and intuitive operation of the cleaning programmes: Display of the selected cleaning programme, the recommended amount of tabs and remaining cleaning time
- > Safe completion of cleaning after power failure with detergent-free cooking chamber
- > Use of phosphate and phosphorous free Active Green cleaning tabs and care tabs
- > Hygienic, floor-level installation without feet for easy and safe cleaning
- > Unit door with ventilated double glass pane and swivelling inner pane for easy cleaning
- Material inside and outside stainless steel DIN 1.4301, seamless hygienic cooking chamber with rounded corners and optimised air flow
- > Easy and safe external cleaning due to glass and stainless steel surfaces as well as protection against water jets from all directions due to protection class IPX5

# Operation

- > 4.3 inch TFT colour display and soft keys for simple, intuitive operation. Operating modes and functions are optically highlighted
- > Simple operation and exact settings due to the central setting wheel with push function
- > Acoustic prompt and visual display when user intervention is required

#### Installation, maintenance and environment

- > Professional installation by certified technicians recommended by RATIONAL
- > Fixed waste water connection conforming to SVGW requirements is permitted
- > Customisation to the installation location (height above sea level) with automatic calibration
- > Operation without water softeners and without additional manual descaling is possible
- > Installation flush with the floor and wall by connection in the base area\*
- > 2 pane cooking chamber door with heat-reflecting special coating for minimal energy loss
- > Service diagnosis system with automatic display of service messages
- > Regular maintenance is recommended. Maintenance according to the manufacturer's recommendations is available from RATIONAL service partners
- > RATIONAL 2 year guarantee\*\* on new units (including parts, work and journey)
- > \*For details, see the installation or designer manual
- > \*\*Terms and conditions apply, see manufacturer's guarantee policy on the website www.rational-online.com

# **Options**

- > Cooking chamber door with left-hinged opening
- > MarineLine Marine design
- > SecurityLine Prison and security version
- > MobilityLine Mobile design (can be ordered as a separate accessory)
- > HeavyDutyLine particularly resilient design
- > Integrated fat drain
- > Mobile oven rack package
- > Safety door lock
- > Potential-free contact for connecting an external signal unit
- > Control panel protection
- > Lockable control panel
- > Capability to connect to an energy optimisation system
- > Integrated, IP-protected Ethernet interface
- > Integrated WLAN interface (including Ethernet interface)

# **Technical specifications**

# Dimensions and weight

Dimensions (W x H x D)	
Cooking system (body)	1072 x 754 x 975 mm
Cooking system (complete)	1072 x 804 x 1042 mm
Cooking system with packaging	1175 x 960 x 1155 mm
Maximum working height top rack*	≤ 1.60 m

# \*with use of an appropriate RATIONAL base frame

Weight	
Maximum loading quantities/rack	10 kg
Maximum total loading quantities	60 kg
Weight electric unit without packaging	131 kg
Weight electric unit with packaging	157 kg
Weight gas unit without packaging	128 kg
Weight gas unit with packaging	166 kg

# Gas Connection requirements - gas system

Natural gas	
Total nominal thermal load	112 MJ/h
Nominal thermal load steam mode	84 MJ/h
Nominal thermal load convection mode	112 MJ/h
Dynamic gas pressure	1.13 – 2.5 kPa

Gas supply/connection: 3/4" Other gas types and voltages on request

#### Electrical Connection requirements - gas system

Voltage 1 NAC 240 V		
Connected loads gas	0.9 kW	
Fuse	16 A	
RCD model	В	

# Connection requirements water

Water inlet (pressure hose) respectively	3/4"
Water pressure (flow pressure) respectively	1.0 - 6.0 bar
Water outlet respectively	DN 50
Maximum flow rate per cooking system	12 I/min

#### Connection conditions exhaust air and thermal load

Latent heat load	958 W
Sensible heat output	1272 W
Noise level (electric)	56 dBA
Noise level (gas)	61 dBA

#### Connection requirements data

LAN data interface	RJ45	
WiFi data interface	IEEE 802.11 a/g/n	

# Minimum clearances during installation

Minimum clearance	Left	Back	Right
Standard	50 mm	0 mm	50 mm

> Comprehensive technical information on kitchen planning and unit installation can be found in the planning manual or in the installation instructions on our business customer portal.

# Installation conditions

- > If heat sources act on the left side of the unit, the minimum distance on the left must be 350 mm.
- > Specific national and regional standards and regulations which concern the installation and operation of commercial cooking appliances must be complied with. The local standards and regulations for ventilation systems must be adhered to.

# Certifications



















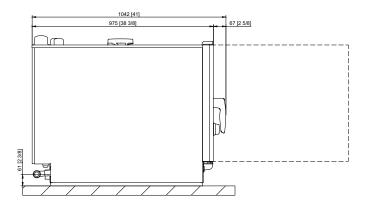


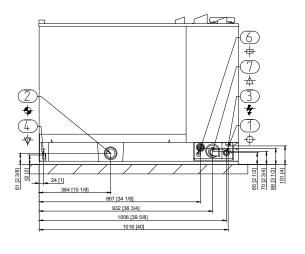


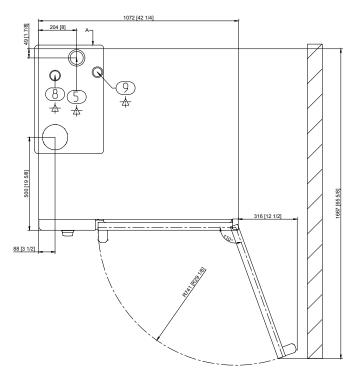












1	Water inlet
2	Water outlet
3	Electrical connection
4	Equipotential bonding
5	Ventilation pipe
6	Ethernet interface
7	Gas connection
8	Exhaust pipe gas (steam)
9	Exhaust pipe gas (hot air)



# Accessories

RATIONAL care tabs – effectively prevents limescale deposits  Unit installation kit  Base frames in different designs – standard, with castors or fixable stainless steel feet  Levelling kit to compensate for height differences and gradients in table and floor installation  Mobile kit with rollers and height adjustment for floor installation  Mobile oven rack trolleys and plate rack trolleys – for easy loading outside the cooking system  Finishing systems for banquets  Run-in rail for mobile oven racks and plate racks  Transport trolleys for mobile oven rack trolleys and plate rack trolleys – standard and height adjustable  Combi-Duo kit – to build a Combi-Duo for gas or electric units  Heat shield – to install a unit next to a heat source, e.g. a grill  Condensation breaker – to divert steam and vapours into existing exhaust systems  Exhaust hood – only for electric units  UltraVent Plus condensation hood – only for electric units  UltraVent condensation hood – only for electric units	Accessories	Article number
Unit installation kit  Base frames in different designs - standard, with castors or fixable stainless steel feet  Levelling kit to compensate for height differences and gradients in table and floor installation  Mobile kit with rollers and height adjustment for floor installation  Mobile oven rack trolleys and plate rack trolleys - for easy loading outside the cooking system  Finishing systems for banquets  Run-in rail for mobile oven racks and plate racks  Transport trolleys for mobile oven rack trolleys and plate rack trolleys - standard and height adjustable  Combi-Duo kit - to build a Combi-Duo for gas or electric units  Heat shield - to install a unit next to a heat source, e.g. a grill  Condensation breaker - to divert steam and vapours into existing exhaust systems  Exhaust hood - only for electric units  UltraVent Plus condensation hood - only for electric units  UltraVent condensation hood - only for electric units	RATIONAL Active Green cleaner tabs - guarantees the best cleaning performance	
Base frames in different designs – standard, with castors or fixable stainless steel feet  Levelling kit to compensate for height differences and gradients in table and floor installation  Mobile kit with rollers and height adjustment for floor installation  Mobile oven rack trolleys and plate rack trolleys – for easy loading outside the cooking system  Finishing systems for banquets  Run-in rail for mobile oven racks and plate racks  Transport trolleys for mobile oven rack trolleys and plate rack trolleys – standard and height adjustable  Combi-Duo kit – to build a Combi-Duo for gas or electric units  Heat shield – to install a unit next to a heat source, e.g. a grill  Condensation breaker – to divert steam and vapours into existing exhaust systems  Exhaust hood – only for electric units  UltraVent Plus condensation hood – only for electric units  UltraVent condensation hood – only for electric units	RATIONAL care tabs – effectively prevents limescale deposits	
Levelling kit to compensate for height differences and gradients in table and floor installation  Mobile kit with rollers and height adjustment for floor installation  Mobile oven rack trolleys and plate rack trolleys - for easy loading outside the cooking system  Finishing systems for banquets  Run-in rail for mobile oven racks and plate racks  Transport trolleys for mobile oven rack trolleys and plate rack trolleys - standard and height adjustable  Combi-Duo kit - to build a Combi-Duo for gas or electric units  Heat shield - to install a unit next to a heat source, e.g. a grill  Condensation breaker - to divert steam and vapours into existing exhaust systems  Exhaust hood - only for electric units  UltraVent Plus condensation hood - only for electric units  UltraVent condensation hood - only for electric units	Unit installation kit	
Mobile kit with rollers and height adjustment for floor installation  Mobile oven rack trolleys and plate rack trolleys - for easy loading outside the cooking system  Finishing systems for banquets  Run-in rail for mobile oven racks and plate racks  Transport trolleys for mobile oven rack trolleys and plate rack trolleys - standard and height adjustable  Combi-Duo kit - to build a Combi-Duo for gas or electric units  Heat shield - to install a unit next to a heat source, e.g. a grill  Condensation breaker - to divert steam and vapours into existing exhaust systems  Exhaust hood - only for electric units  UltraVent Plus condensation hood - only for electric units  UltraVent condensation hood - only for electric units	Base frames in different designs - standard, with castors or fixable stainless steel feet	
Mobile oven rack trolleys and plate rack trolleys - for easy loading outside the cooking system Finishing systems for banquets Run-in rail for mobile oven racks and plate racks Transport trolleys for mobile oven rack trolleys and plate rack trolleys - standard and height adjustable Combi-Duo kit - to build a Combi-Duo for gas or electric units Heat shield - to install a unit next to a heat source, e.g. a grill Condensation breaker - to divert steam and vapours into existing exhaust systems Exhaust hood - only for electric units UltraVent Plus condensation hood - only for electric units UltraVent condensation hood - only for electric units	Levelling kit to compensate for height differences and gradients in table and floor installation	
Finishing systems for banquets  Run-in rail for mobile oven racks and plate racks  Transport trolleys for mobile oven rack trolleys and plate rack trolleys - standard and height adjustable  Combi-Duo kit – to build a Combi-Duo for gas or electric units  Heat shield - to install a unit next to a heat source, e.g. a grill  Condensation breaker - to divert steam and vapours into existing exhaust systems  Exhaust hood - only for electric units  UltraVent Plus condensation hood – only for electric units  UltraVent condensation hood – only for electric units	Mobile kit with rollers and height adjustment for floor installation	
Run-in rail for mobile oven racks and plate racks  Transport trolleys for mobile oven rack trolleys and plate rack trolleys - standard and height adjustable  Combi-Duo kit – to build a Combi-Duo for gas or electric units  Heat shield - to install a unit next to a heat source, e.g. a grill  Condensation breaker - to divert steam and vapours into existing exhaust systems  Exhaust hood - only for electric units  UltraVent Plus condensation hood – only for electric units  UltraVent condensation hood – only for electric units	Mobile oven rack trolleys and plate rack trolleys - for easy loading outside the cooking system	
Transport trolleys for mobile oven rack trolleys and plate rack trolleys - standard and height adjustable  Combi-Duo kit – to build a Combi-Duo for gas or electric units  Heat shield - to install a unit next to a heat source, e.g. a grill  Condensation breaker - to divert steam and vapours into existing exhaust systems  Exhaust hood - only for electric units  UltraVent Plus condensation hood – only for electric units  UltraVent condensation hood – only for electric units	Finishing systems for banquets	
Combi-Duo kit – to build a Combi-Duo for gas or electric units  Heat shield - to install a unit next to a heat source, e.g. a grill  Condensation breaker - to divert steam and vapours into existing exhaust systems  Exhaust hood - only for electric units  UltraVent Plus condensation hood – only for electric units  UltraVent condensation hood – only for electric units	Run-in rail for mobile oven racks and plate racks	
Heat shield - to install a unit next to a heat source, e.g. a grill  Condensation breaker - to divert steam and vapours into existing exhaust systems  Exhaust hood - only for electric units  UltraVent Plus condensation hood - only for electric units  UltraVent condensation hood - only for electric units	Transport trolleys for mobile oven rack trolleys and plate rack trolleys - standard and height adjustable	
Condensation breaker - to divert steam and vapours into existing exhaust systems  Exhaust hood - only for electric units  UltraVent Plus condensation hood - only for electric units  UltraVent condensation hood - only for electric units	Combi-Duo kit – to build a Combi-Duo for gas or electric units	
Exhaust hood - only for electric units  UltraVent Plus condensation hood - only for electric units  UltraVent condensation hood - only for electric units	Heat shield - to install a unit next to a heat source, e.g. a grill	
UltraVent Plus condensation hood – only for electric units  UltraVent condensation hood – only for electric units	Condensation breaker - to divert steam and vapours into existing exhaust systems	
UltraVent condensation hood – only for electric units	Exhaust hood - only for electric units	
·	UltraVent Plus condensation hood – only for electric units	
Additional impact protection elements for HeavyDutyLine	UltraVent condensation hood – only for electric units	
	Additional impact protection elements for HeavyDutyLine	
RATIONAL USB stick – for the safe transfer of cooking programmes and HACCP data	RATIONAL USB stick – for the safe transfer of cooking programmes and HACCP data	
VarioSmoker	VarioSmoker	

To achieve an optimal cooking result, you will find a wide range of cooking accessories and information on additional accessories in the accessories brochure, from your distributor or at www.rational-online.com

WA DEALER
PRACTICAL PRODUCTS PTY LTD

PH: 08 9302 1299 51 Paramount Dr Wangara WA 6065 sales@practicalproducts.com.au www.practicalproducts.com.au